





9 of the finest redesigned wakesurfers with the most revolutionary new fin attachment system.

13 wakeboards created exclusively for the boat, and another 7 solely for the park.

Our award winning line of footwear just took some major steps forward in innovation.

Another season is upon us. Enjoy the ride.

- Paul O'Brien







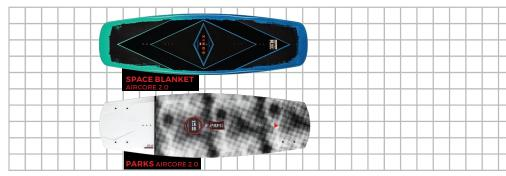
# BOARD 101

An easy guide for any rider to determine what setup is right for them based on our unique constructions/energy and amplitude off the wake from 9 varying camber/rocker lines.



#### CAMBER

Since wakeboarding's inception in 1991, there have been only 2 choices in a rocker line. A faster "continuous", or a more vertical/explosive "3-stage" rocker line. We have had slight alterations in these curves, but in the big scheme of things we have recycled the same 2 arcs for a quarter of a century - until recently. You never realize how much you ride in the backseat of a wakeboard until you ride camber. It allows you to ride in the most ergonomically correct body position driving off the wake in a more centered position. Welcome to the revolution.





#### 3-STAGE


An exaggerated rocker line with a later arc and a higher degree provide a more straight up explosive pop. This style of rocker creates more of an instant explosive buck off the wake (combine that with our I-Beam core to experience everything a wake has to offer), for riders that go behind a big boat wake. Wakeboarders riding behind smaller wakes will still feel like they are getting a solid kick as well.



#### ROCKER DEFINED


The curvature of a board from tip to tail has been predominantly labeled either continuous or 3-stage. These opposing arcs will determine if a board has a smoother/faster transition up the wake with a longer flight pattern, or a more abrupt vertical snap off the wake. This has to do with where the transition of the rocker line happens relative to the center of board. If the major arc happens closer to the center of the board usually making 1 big constant curve it is called continuos rocker.

Other boards have more of a flat spot in the center of the board, then the major arc happens later in the board closer to the tip/tail of the board it is referred to as a 3-stage rocker.



#### CONTINUOUS

An earlier arc with a mellower degree will have a smoother, more consistent glide up the wake. A rider will be able to carry more speed up the transition and land tricks further out into the flats. Not quite the straight up snap of its counterpart, but a rider will have a faster, more predictable, effortless take off.




#### INSTANT ENERGY

Instant energy takes place the second the tip of the board hits the wake. Riders like Danny want an I-Beam lay up board made extra stiff. This allows a quicker way to generate lift off the transition as the energy takes place sooner with a super firm snap off the wake. For riders that can handle the extra kick.

#### • EVERY RIDE IS DIFFERENT

So we encourage you to support your local pro shop and demo our latest line of goods. Enjoy the ride.





#### ENERGY DEFINED

While other companies are worried about flex - all we're thinking about is energy. Flex doesn't mean anything if you don't have a reaction. From making the first compression molded wakeboard in 1991 to the first altered flex board in 2004 until now we have only been focused on improving the energy of a wakeboard. We have used countless foams, woods and Honeycomb, all mixed with every concoction of glass and carbon we could get our hands on. Where does the board store energy, for how long and when does it return?

#### STORED ENERGY

Made for a rider who approaches and leaves the wake the way a snowboarder would a kicker or a skater would an oilie. The delay in the energy means the rider is given more time to generate the full lift from the power building from the tip all the way to the tail of the board. If riders don't have that snow/skate timing off the wake - no problem they will just have a mellower lift - a construction that won't kick your arse.

### **BOARD INGREDIENTS**

THE ENDLESS PURSUIT OF LIGHTER, STRONGER, AND SNAPPIER

#### MAGIC CARPET

We are always sourcing new fiberglass materials trying to find that perfect weave that allows just enough resin to bleed thru and adhere to our Magic Carpet.

#### DIAMOND GLASS

Fiberglass made in the shape of a diamond - helps transfer the energy of the board from the tip to the tail as a rider travels up the wake. Our secret concoction absorbs more energy before rebounding it. A lightweight diamond shaped woven construction offers less swing weight and increased feel on the water from the board.

#### PAULOWNIA WOOD

Made from renewable trees - a cable friendly Paulownia timber delivering a snowboard influenced kick off the wake, and unique ollie and press on rails.

#### MOD POUR

An ultra stiff, lightweight, super saucy core - this demanding alternative foam is made from our exclusive blend of atoms. The highest strength to weight ratio we have ever tested - setting the standard of the most refined recipe of foam out there.

#### • MUTE CORE - NEW

A wood board without the noise of a wood board. We added poured urethane throughout the tip and tail of the new Bill board. The result is a core that dozes thru the water more than its foam counterpart - but without the chatter of wood.

#### · FLEXBOX - NEW

As a company owned by riders we have constantly listened to the needs and requests from the rider. We came to a point where not everybody is happy with one traditional flex zone because of their personal riding styles. So we analyzed how a broad range of riders ollie, flex, and release off the water or features. We created one board shape and construction made with two entirely different pressure points. The result was Flexbox 1 and Flexbox 2 available on the most advanced park board - Kinetik Project.

#### M6 INSERTS

The Euros have it figured out. A higher thread count means more hold at a shallower depth. So now we can go to thinner profiled boards with a shorter insert without sacrificing boot lock down. The result is boards with more feel and contact on the water. Available on every series.

#### · LOW FRICTION BASE - NEW

Developed for the most amount of glide speed in high-end boat boards.

#### • AIR CORE 2.0 - NEW

In addition to having the least amount of swing weight she packs a mean punch in the lively department and has more contact and feel for boat riding than its predecessor with the addition of 1-Beam.

#### KRYPTO CABLE

Different fibers are brewed up and then woven together to make a stronger compound. The Krypto Cable surrounds the profile of the board and is fused together with our core. Combined with our monocoque laminated glass, this cable makes the sidewalls the strongest part of the board - not the weakest. Available on every series.

#### SPEEDWALLS

Vertical poured urethane creates more top water speed and a durable bumper from those floating menaces at a cable park.

#### MONOCOQUE

A wrapped glass from the bottom to the top so the flash line is no longer the weak point of the board - and is now the strongest. A more durable construction and a torsionally stiffer ride. Available on an abundance of everything at the Ronix plantation.

#### · SINTERED BASE


The most durable non-stick base material we have ever tested on features, and has increased glide speed on the water. Our exclusive base was formulated from a powder by heating the material in a sintering furnace above its melting point until the particles bond to one another. A higher purity compound that preserves its bond overtime. No obstacle is safe at cable parks with our jib friendly base material.

#### · NU CORE - NEW

The world of wood. In short, most of our boards are using a variation of foam - foam has more life to it, and more feel. But sometimes we are making boards that are so thin - in the case of the El Von Videl Schnook, Bill and Kinetik Project - that if we stayed with wood there isn't a resistance point. This point is what allows a board to rebound back out of a press or to start an air trick. With the Kinetik Projects using Flexbox it is even more magnified - our riders didn't have the ability to control a press using a foam core based on how much more you can exaggerate a press using Flexbox. In short - sometimes wood is good - these are 3 series where that is the case


#### · I-BEAM - NEW

A second piece of glass wraps thru the core creating an additional strength point. So you have a rigidity unlike anyother core we have made still with the dampening qualities of fiberglass. The result is the snappiest construction with softer landing than any carbon board out there. The holeshot response of carbon - the feel of fiberglass.



### **BOARD CHEAT SHEET**

"GIVE THE CUSTOMER WHAT THEY WANT AND MAKE IT SIMPLE"
- HERB O'BRIEN










RONIX

# BOAT

T E A M

Parks Bonifay - USA
Danny Harf - USA
Erik Ruck - USA
Tony Carrol - USA
Chad Sharpe - Canada
Massi Piffaretti - Italy
Dean Smith - Australia
Dallas Friday - USA
Adam Errington - USA
Shota Tezuka - Japan
Amber Wing - Australia
Nic Rapa - Australia









# LOOK SEXIER JUMP HIGHER



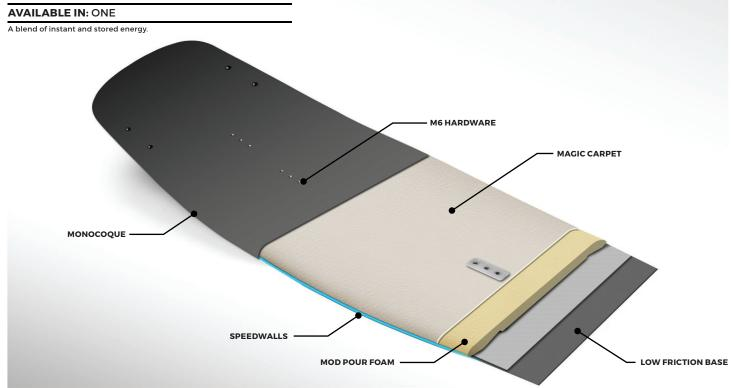
AVAILABLE IN PARKS AIRCORE 2.0 / SPACE BLANKET AIRCORE 2.0 / ONE TIMEBOMB

# AIRCORE 2.0

#### **AVAILABLE IN: SPACE BLANKET/PARKS**

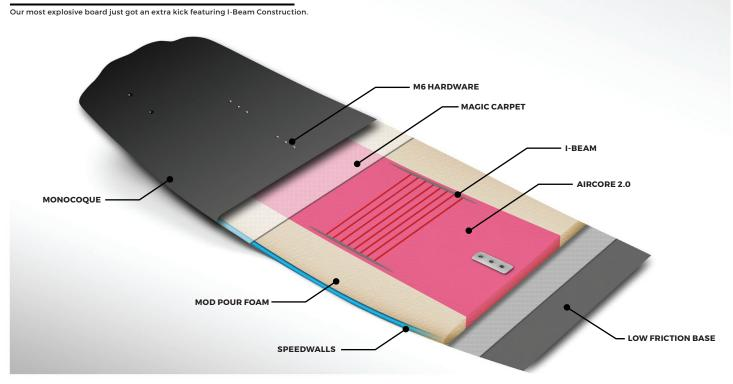
Our lightest core just became one of our most explosive cores featuring I-Beam Construction. -M6 HARDWARE MAGIC CARPET - I-BEAM MONOCOQUE -AIRCORE 2.0 - LOW FRICTION BASE **SPEEDWALLS** 

# A.T.R.

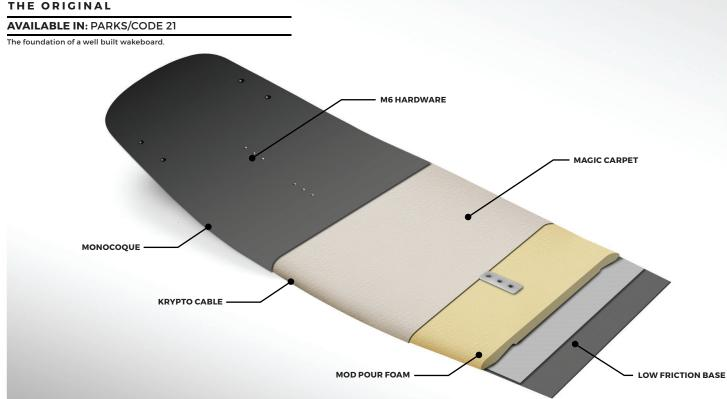


# TIMEBOMB 1-BEAM CONSTRUCTION

#### **AVAILABLE IN: ONE**



### MODELLO THE ORIGINAL





### SPACE BLANKET

A next generation line of camber boards with one goal - increased glide speed. The Space Blanket has over 30% less resistance with the water and added top water momentum than its predecessor - The Bandwagon - proving that there is nothing slow about camber. For the rider that wants all of the benefits of that unique neutrally balanced camber riding style and the stability of a big board that rides small, without compromising speed and resistance with the water. Comes standard with Aircore 2.0 - the lightest core we have ever created for the rider that wants holeshot response out of a turn, and the least amount of swing weight in the air. New for this year, we added I-Beam Construction to combine our lightest core with one that has even more hang time off the wake.


KEYFEATURES:

-Camber
-Speedwalls
-C&R Channels
-4 Alloy 1.0" Ramp Fins & 8" Fiberglass Free Agent Fins

·Erik Ruck & Shota Tezuka Pro Model

SIZE (CM)	AREA (Sq Inches)	HEIGHT (Inches)	CAMBER	STANCE (6 in Board/Plate)	CENTER (Inches)	WEIGHT RANGE
133	810	2.4	CAMBER	22-26	16.7	Up to 180 lbs.
137	839	2.5	CAMBER	23-27	16.9	170 lbs. and Up
141	870	2.6	CAMBER	24-28	17	175 lbs. and Up







### ONE - TIMEBOMB

For the past 17 years, nobody has defined the progression of a classic 3-stage rocker more than Danny Harf and his signature series. His latest bestseller takes an explosive snap and adds Speedwalls. Having less resistance with the water means less strain on your body, giving longer boat sessions and increased top water speed. New for 2017, with a core featuring I-Beam Construction that ignites like no other.

# KEY FEATURES: -3-Stage Rocker -Speedwalls

- Deeper Side Vents
  -4 Fiberglass 1.0° Ramp Fins & .8° Fiberglass Free Agent Fins
  -Danny Harf Pro Model







## ONE - A.T.R


Designed off of the same shape as the One Timebomb featuring the most iconic 3-stage lift, and a profile with the least amount of resistance with the water. A new less expensive construction for the rider that wants the combination of the hole shot response of last year's carbon version, and the smoothness of a ATR "5". All the while assembled in our most durable shell. Danny Harf's latest best selling freeride inspired shape.

- KEYFEATURES:
  -3-Stage Rocker
  -Speedwalls
  -Deeper Side Vents
  -4 Fiberglass 1.0" Ramp Fins & .8" Fiberglass Free Agent Fins
  -Danny Harf Pro Model

SIZE (CM)	AREA (Sq Inches)	HEIGHT (Inches)	ROCKER	STANCE (6 in Board/Plate)	CENTER (Inches)	WEIGHT RANGE
134	763	2.2	3-Stage	21.5-25.5	16.6	Up to 165 lbs.
138	799	2.3	3-Stage	22.5-26.5	16.8	Up to 180 lbs.
142	829	2.4	3-Stage	23.5-27.5	17	170 lbs. and Up
146	854	2.5	3-Stage	24-28	17	175 lbs. and Up



[ NEW ]











### PARKS - AIRCORE 2.0

Thought you knew everything a wakeboard could do? Camber is the biggest development in riding since Herb O'Brien made the first fiberglass layup. Camber naturally puts you in more of a neutrally balanced weight distribution - allowing you to drive off the wake with both legs in a more ergonomically balanced body position. This is the hard charging alternative to our other camber series - The Space Blanket - for the rider that wants instant board response. A fully redesigned shape for 2017 with some major changes including a redesigned camber pocket that greatly increases the glide speed with less drag on the water, a new Air Core with 1-Beam Construction, and a thinner tip/tail for less swing weight, with a faster overall rail design.

KEY FEATURES:
-Camber
-Sharp Rail / Soft Bevel
-Increased Sidectu
-4 Alloy 1.0° Ramp Fins & .8° Fiberglass Free Agent Fins
-Parks Bonifay Pro Model

SIZE (CM)	AREA (Sq Inches)	HEIGHT (Inches)	CAMBER	STANCE (6 in Board/Plate)	CENTER (Inches)	WEIGHT RANGE
134	771	2.4	CAMBER	21.5-25.5	17	Up to 175 lbs.
139	814	2.5	CAMBER	23-27	17.3	160 lbs. and Up
144	858	2.6	CAMBER	24-28	17.6	170 lbs. and Up



### [NEW]









RECOMMENDED BOOT: .PARKS


### PARKS - MODELLO

Based off of the same shape as the Parks Air Core - just at a more affordable value, and a faster response time alternative to our other camber series the Space Blanket. This new shape has more top water speed, but just as importantly has a rail design for riders that like to get there quick. A neutrally balanced camber riding position mixed with a sharp profile for more effective edge in the water that allows you to get to point B quicker.

KEY FEATURES:
-Camber
-Sharp Rail / Soft Bevel
-Increased Sidecut
-4 Alloy 1.0° Ramp Fins & .8° Fiberglass Free Agent Fins
-Parks Bonifay Pro Model

SIZE (CM)	AREA (Sq Inches)	HEIGHT (Inches)	CAMBER	STANCE (6 in Board/Plate)	CENTER (Inches)	WEIGHT RANGE
134	771	2.4	CAMBER	21.5-25.5	17	Up to 175 lbs.
139	814	2.5	CAMBER	23-27	17.3	160 lbs. and Up
144	858	2.6	CAMBER	24-28	17.6	170 lbs. and Up





[MODELLO]





This is a board that can go from a freeride turning aquatic device with mellow smooth arcing turns, or if you exaggerate the angle of the board it can jump on the throttle more than its One Board 3-stage rocker counterpart. The Code 21 has the most aggressive kick for a supercharged kick Off the wake - now you don't have to ride behind a big wake to get the hang time you are looking for. This shape arguably has more varied personalities than any other board in our range.

#### KEY FEATURES:

- KEYFEATUR

  -3-Stage Rocker
  -Speedwalls
  -Sharp Rail / Soft Bevel
  -4 Fiberglass 1.0" Ramp Fins
  -Dean Smith Pro Model

SIZE (CM)	AREA (Sq Inches)	HEIGHT (Inches)	ROCKER	STANCE (6 in Board/Plate)	CENTER (Inches)	WEIGHT RANGE
135	772	2.4	3-STAGE	22-26	16.4	Up to 175 lbs.
139	805	2.5	3-STAGE	23-27	16.6	Up to 180 lbs.
143	832	2.6	3-STAGE	24-28	16.7	170 lbs. and Up






### DISTRICT

A board with the rare trait of adapting to your style of riding. Now you can ride without stereotypes with this legendary all-purpose shape, designed for smooth/low maintenance turns to wide open high speed cuts. With our second generation District, you can feel even more confident this unique shape is ready to jump on the gas or hit the brake when you are.

KEY FEATURES: ·Versatile Rockerline ·Created For The Everyday Rider ·Increased Sidecut -G&R Technology
-Concave Bottom
-Variable Rail
-4 Fiberglass 1.0" Ramp Fins

SIZE (CM)	AREA (Sq Inches)	HEIGHT (Inches)	ROCKER	STANCE (6 in Board/Plate)	CENTER (Inches)	WEIGHT RANGE
129	774	2.4	CONT./3-STG.	18.5-24.5	16.4	Up to 175 lbs.
134	803	2.5	CONT./3-STG.	19.5-25.5	17.2	Up to 185 lbs.
138	837	2.6	CONT./3-STG.	20-26	17.4	165 lbs. and Up
143	877	2.7	CONT./3-STG.	21-27.5	17.6	180 lbs. and Up





### VAULT

Wakeboarding is the only board sport where your shoulders and hips are not always parallel with wakeboarding is the only board sport where your shoulders and hips are not always parallel with each other. This innovative Vault recognizes that your body is crossed up riding toeside, and more inline riding heelside, and every design aspect of this board takes this into consideration for the proper building block of wakeboarding. The Vault has a thinner profile for reduced swing weight in the air, and more contact/feel with the water, along with a rockerline that naturally puts you underneath the board in a more centered position.

# KEY FEATURES: -3-Stage Rocker -Thinner, Sharper Toeside Rail

- ·Fuller, Vertical Heelside Rail ·2 Fiberglass 1.7" Hook Fins

SIZE (CM)	AREA (Sq Inches)	HEIGHT (Inches)	ROCKER	STANCE (6 in Board/Plate)	CENTER (Inches)	WEIGHT RANGE
*128	745	2.4	3-STAGE	18-24	16.5	Up to 160 lbs.
134	781	2.5	3-STAGE	19.5-25.5	16.7	Up to 175 lbs.
139	830	2.6	3-STAGE	21-27	16.9	170 lbs, and Up
144	869	2.7	3-STAGE	22-28	17	175 lbs. and Up










RONIX

# PARK

T E A M

Dominik Hernler - Austria Jake Pelot - USA Todd Watson - USA Gavin Stuckey - USA Trent Stuckey - USA Brad Smeele - New Zealand Julia Rick - Germany Jamie Lopina - USA Pedro Caldas - Brazil Szebi Szolath - Hungary Guy Firer - Isreal Miles Töller - Germany Timo Kapl - Austria Austin Pratt - USA









### A BELLOW DRIVEN AQUATIC SYMPHONY.

Enjoy the sounds of our most technically advanced new line of cable boards.



# FLEXBOX 1 EXAGGERATED FLEX POINTS THRU THE

CENTER OF THE BOARD

**AVAILABLE IN: KINETIK PROJECT** - M6 HARDWARE **FLEXBOX IN CENTER** MAGIC CARPET PAULOWNIA WOOD MONOCOQUE

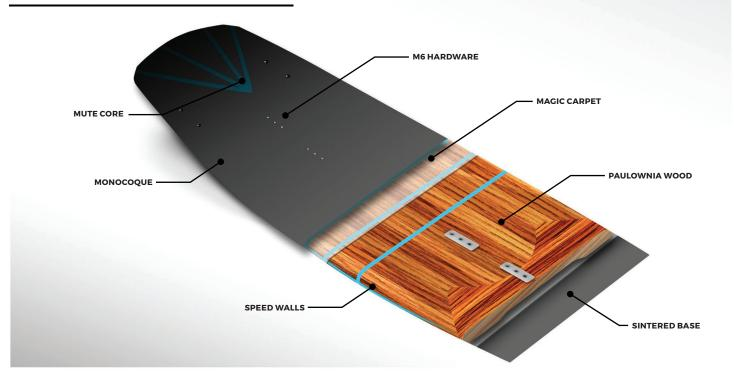
SPEED WALLS

- SINTERED BASE

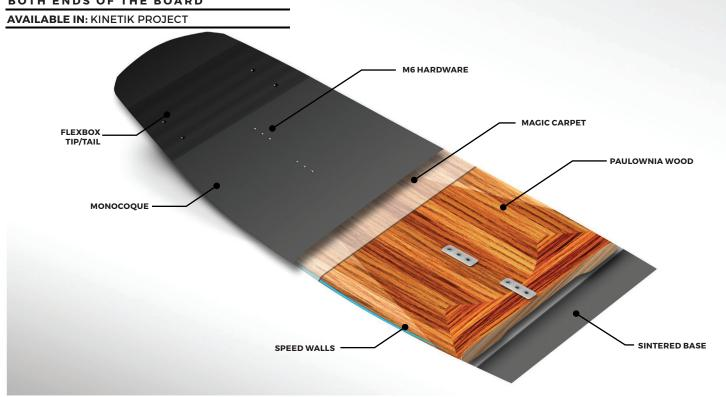
# MUTE CORE

TRADITIONAL WOOD BOARD

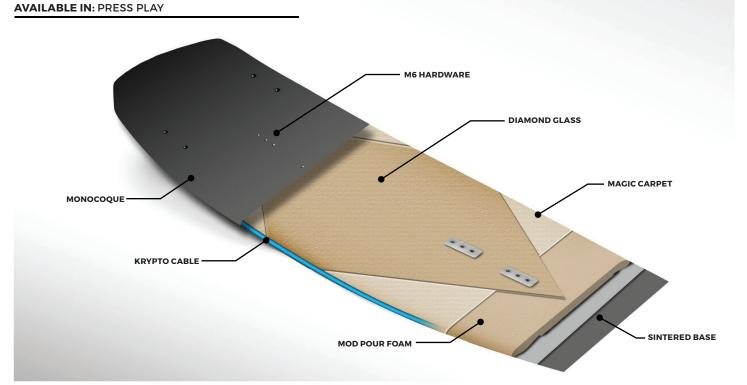
**AVAILABLE IN:** BILL



# FLEXBOX 2 EXAGGERATED FLEX POINTS ON BOTH ENDS OF THE BOARD



ATR - S A STORED ENERGY SNAP ON THE WATER AND FEATURES





### KINETIK PROJECT - FLEXBOX 1

A board that has a continuous flex from tip to tail and rail to rail. The cable kingpin delivering the ultimate in board feel and top water speed. Offering greater durability and reduced friction on the water with our signature Speedwalls. We took our best-selling series from last year and replaced the foam with wood – but most importantly we added Flexbox. We realized that there are 2 styles of high end park riders which is why we created Flexbox 1 and Flexbox 2, each with distinct pressure points on features and leaving the water. Flexbox 1 is created for riders that like a softer mid section allowing the center of the board to really bend into a press. Once in a press, the slightly stiffer tip/tail allows the rider to really pivot off the feature. Thru our testing we have also found that this model has more of a solid snap off of kickers, and works better for air tricks because a rider needs added support when they flick off the end of the board.

# KEY FEATURES: -Flexbox 1 -Speedwalls -G&R Technology -Dominik Hernler Pro Model

SIZE (CM)	AREA (Sq Inches)	HEIGHT (Inches)	ROCKER	STANCE (6 in Board/Plate)	CENTER (Inches)	WEIGHT RANGE
138	814	2.7	CONTINUOUS	23-27	16.9	Up to 175 lbs.
144	846	2.8	CONTINUOUS	24-28	17.1	145 lbs, and Up





### FLEXBOX 2

KINETIK PROJECT - FLEXE
On any given day there could be up to a dozen pro riders riding at our cable labratory - Lake
Ronix. Thru these 100's of hours of testing it really became clear to our engineers that in the
ever-changing cable world that there are 2 high end styles. The 2nd one features the exact
same construction, profile, and rocker, but has totally different pressure points. Flexbox 2 is the
exact opposite - with a stiffer belly and the softest tip/tail available. A more rigid mid section
was designed so a rider can rock into a press- then once locked in - a softer end tip/tail section
creates more ability to move side to side or just exaggerate the angle of a press. Designed and
ridden by the world's best park rider - Dominik Hernler.

# KEY FEATURES:

Speedwalls
G&R Technology
Dominik Hernler Pro Model

SIZE (CM)	AREA (Sq Inches)	HEIGHT (Inches)	ROCKER	STANCE (6 in Board/Plate)	CENTER (Inches)	WEIGHT RANGE
138	814	2.7	CONTINUOUS	23-27	16.9	Up to 175 lbs.
144	846	2.8	CONTINUOUS	24-28	17.1	145 lbs. and Up



# [ NEW ]









### BILL

Our best-selling blend of boat and park over the past several years got a major overhaul for enhanced cable performance. The only true continuous rocker in our range was created for faster/smoother takes offs from the wake, and longer sessions at the park. We thinned out the Bill, threw a wood core in it, and then added some spider webbed secret sauce in the tip, tail and center of the board. The result is an indestructible ride with more feel both on the water and on features, and most importantly, featuring our all new Mute Core, which reduces the noise typically found in a wood core.


# 

- -Continuous Hose
  -Speedwall 8
  -C&R Technology
  -4 Fiberglass 1.0" Ramp Fins & 0.8" Fiberglass Free Agent Fins
  -The smoothest riding wood board we've ever created
  -Designed by Bill Ridden by members of the Kinetik Crew

SIZE (CM)	AREA (Sq Inches)	HEIGHT (Inches)	ROCKER	STANCE (6 in Board/Plate)	CENTER (Inches)	WEIGHT RANGE
130	746	2.3	CONTINUOUS	21-25	16.5	Up to 160 lbs.
135	780	2.4	CONTINUOUS	22-26	16.6	Up to 170 lbs.
140 145	824	2.5	CONTINUOUS	23-27	16.8	170 lbs, and Up
145	853	2.6	CONTINUOUS	24-28	16.9	175 lbs. and Up









### PRESS PLAY

This high end cable shredder proves that not every aspect of a cable board has to be soft. This shape has a variable flex along the rocker line with a thicker/stiffer belly, then transitions to a super thin profiled, soft tip/tail. Some riders want to be able to rock into a press with a bigger pivot point underneath their feet and have a smaller flex point in the end of the board. This style of board also creates bigger ollies and more snap off the kicker. Comparable to the Flexbox 2 Kinetik Project, but with a bigger overall sweet spot, and a more affordable value.

### $\begin{picture}(60,0) \put(0,0){$K$ E Y } \put(0,0){$F$ E A T U R E S:} \end{picture}$

- -ROCKET FIEX
  -G&R Technology
  -Concave Bottom
  -Endorsed by members of the Kinetik Crew

SIZE (CM)	AREA (Sq Inches)	HEIGHT (Inches)	ROCKER	STANCE (6 in Board/Plate)	CENTER (Inches)	WEIGHT RANGE
136.3	818	2.4	Continuous	22.5-26.5	17	Up to 180 lbs.
141.1	853	2.5	Continuous	23-27	17.3	160 lbs. and Up
146.3	882	2.6	Continuous	24-28	17.3	175 lbs. and Up



### [NEW SIZE]











### DISTRICT PARK

The most adaptive riding style aquatic park series ever conceived from our private cable lake incubator. Much like its boat counterpart, this District is designed for any level, style, or speed at a cable. Compared to the rest of our cable boards, the wide profile District Park has a bigger sweet spot for added stability on and off synthetic concoctions. For the rider that just wants a great universal cable board designed for all aspects of park riding.

KEY FEATURES:


-Versatile Rockerline
-Created For the Everyday Rider
-G&R Technology
-Concave Bottom
-Variable Rail
-4 Fiberglass 1.0\* Ramp Fins & 0.8\* Fiberlgass Free Agent Fins

SIZE (CM)	AREA (Sq Inches)	HEIGHT (Inches)	ROCKER	STANCE (6 in Board/Plate)	CENTER (Inches)	WEIGHT RANGE
129	774	2.4	CONT./3-STG.	18.5-24.5	16.4	Up to 175 lbs.
134 138	803	2.5	CONT_/3-STG.	19.5-25.5	17.2	Up to 185 lbs.
138	837	2.6	CONT./3-STG.	20-26	17.4	165 lbs. and Up
143	877	2.7	CONT./3-STG.	21-27.5	17.6	180 lbs. and Up















### FUN BOARD

In 1994, a new ripple echoed thru the watersports world when Fall Line Films grouped the most talented riders in our sport and made the iconic film appropriately titled "Spray". Lakes, rivers and even docks would never be the same. Over the next 23 summers, we have seen so much evolution in riding sideways behind a boat and this new product is a tribute to that time. A time of exploration and creativity - but more importantly just a time when it didn't matter what boat you were behind - what tricks you could or couldn't do - it was just about having fun.lt has been nearly 50 years that our family has been designing watersports products - one of the things we have learned is sometimes riders just want something fun and simple, for a true purist. A chance to carry the year round sensation you get on those brisk winter mornings on a mountain engaging in a session of high speed whips on a wide open groomer. So we came up with the concept of the Fun Board with 4 main goals to achieve...


- 1. Our fastest board
- 2. Our most stable platform
- 3. Equally mixes the design and feeling of your favorite snowboard, wakeboard and surfboard
- 4. A board for the path on the water more than the flight in the air

Increase your carve count, and carry on with a longer riding session.

Designed for any age, ability, riding style - as long as your boat can float - it's the perfect towboat.










A footwear breakthrough in fit, function and interchange.

One of our most extensive R&D undertakings ever has translated into a superior boot platform in every respect.



# PURE HEAT FORMED GOODNESS



# THE PERFECT LAST

BUILT TO A HIGHER STANDARD

When you try a Ronix boot on, you will be able to feel the countless hours we have spent in search of the perfect fit. The result is a product that is insanely comfortable and offers the most direct connection to your board possible, so that you can focus on your ride and not on your feet. Just try them on - that's all we ask. Featuring the only true heat formed molded liners

#### DOUBLE LASTED

We have perfected this process through our boot building lineage to ensure the best fitting boots on the water. Our low profile and compact lasts eliminate excess material and deliver optimal energy transfer between board and boot.



### ·INNER LAST

Our first unique lasting process is molding the liner around a last designed to the shape of an actual foot and leg. This step ensures the inside of the liner will have a great fit right out of the box. These are formed inside an actual shell to create the perfect net fit between liner and boot.



### OUTER LAST

The second part of our lasting process is molding the inside of the shell. This creates a liner to shell coupling that eliminates any "dead space" or "hot spots". After the second lasting, the previously molded liners are inserted into the shell and the boots are ready to ride.

The most intelligent custom liners in the world come coupled with our boots. Our "+" formula was developed with Intuition to offer our renowned custom fit with more cush and less pack out.

Lightweight, preformed, heat moldable Intuition liners just fit better right out of the box and custom form unlike any other type of supposed "moldable" boots out there. Ronix exclusive Intuition wake liners have set the standard for performance driven, comfort footwear. A few minutes on the cooker at your local shop customizes a pair of boots to the exact shape of your foot for a lifetime. Intuition foam can also be re-heated and molded more than once without damaging the structural integrity or quality.

Half sizes can be accommodated with our custom fit process. The properties of Intuition foam allow the liner to expand and contract to the shape of your foot, allowing any pressure points or dead spots to be eliminated. The characteristics of this foam will accommodate any type of fit that you choose. A rider with a larger foot in a smaller boot will pack the foam to be thinner, yet more responsive. Likewise, a smaller foot in a bigger boot will allow the foam to expand more and create a softer, more forgiving boot.



· IN STORE MOLDING

· CUSTOM FIT TO YOUR FEET

· HEAT MOLDED HAPPINESS

### EXCLUSIVE SUPERIOR STRUCTURE

Building outward from our Perfect Last, the lining compounds we use are a critical component for a boot to maximize comfort, control, and durability. This material is your foot's point of contact with your setup. We could settle for a cheaper alternative, but when you try a Ronix boot on you'll know. Here's the difference...



### RONIX INTUITION FOAM

Genuine Intuition foam begins with only the highest quality raw materials. Stringent procedural controls are followed during manufacturing to ensure a consistently superior foam. The unique processing techniques employed produce a foam that has an unusually fine cell structure, which is very uniform throughout. As a result, tear strength, thermoforming properties of heat moldable foam (Intuition+ liners), and the pack out resistance (Intuition+, Stage 1, 2 and 3 liners) are dramatically improved versus traditional foam. There are no fillers added to these foams so we can maintain the utmost quality.



#### OTHER FOAMS

A traditional EVA would normally have considerable variation in cell size. The disadvantage to this is that the large cells act like an overblown balloon, which weaken cell walls. This type of microstructure leads to collapsing or packing out. Additionally, many commonly used foams have fillers in them (represented by the red dots), which contribute to a weak foam. Cellular structure of this kind cannot create a good moldable liner due to the fact that the different cell sizes will create inconsistency in thermal expansion therefore making fitting unpredictable. Don't be fooled by other's claims of heat moldability and comfort. There is no substitute for the fit and function of our boots, starting with the superior materials that we use.

# RONIX CUSTOM FOOTWEAR

THE ORIGINAL CUSTOM FIT BOOT

The original double lasted custom moldable construction wrapped in our Brainframe hardware, delivers a fit like no other. Resetting the bar again as the most comfortable boots out there. With localized support and a customizable interchange these boots can be tailored to your preferred riding style.



## EVERYTHING YOU NEED TO KNOW

YOUR GLOSSARY OF TERMS SO YOU KNOW WHAT YOUR'RE TALKING ABOUT



Our lightest, most low profile shell material employs a thin layer of film laminated to a high tensile, lightweight textile to achieve a fit only found in this minimalist approach.



This armor plated fabric is the most abrasion resistant material we have ever tested. Applied on the tongue to prevent the laces from cutting and wear.

### BRAINFRAME TECHNOLOGIES

Our groundbreaking hardware platform delivers instant response and redefines high end boot fit.

### · UNTUITION

The pinnacle of custom fit boots. A level of fit and control only found in a Ronix boot.

#### DOUBLE LASTED

Built on our Perfect Lasts, this is the basis for our unbelievable fit. This process has been constantly refined over the years to guarantee the best fitting boots on the water.

#### FEETBLETS

Pulls your foot back into the pocket. Please fasten your feetbelts and enjoy the ride. Offers the ultimate heel hold.

#### · TOTALLY RAD

Full length impact resistance, so your legs don't get punished for charging hard.

#### · BASELESS HARDWARE

Time tested, rider approved. Our original low profile design delivers superior board control on an ultra-lightweight foundation - often imitated never duplicated.

#### QUICK SNAP LACE HANDLES

New for this season, these parts offer an easy and solid tether to the boot. Easily interchangeable parts for service.

#### MAG LOCK BEAMS

Magnesium's amazing strength to weight ratio allows us to cut the parts' weight by 30%. Brainframe models have never been so light.

#### · ECO INNOVATIONS

We eliminated the use of PVC solvents which are potentially hazardous to the surroundings and human health. Instead, we use more costly, higher quality materials that are more sustainable and easier on the environment.

#### · RAD FOAM / TOTALLY RAD

Molded in under your feet to stand up to those big landings. The shock dampening is sooooo rad.

#### DOUBLE STUFF FOOTBED

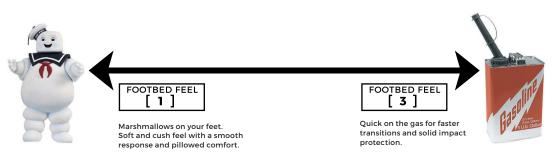
Hard on the outside, soft on the inside, an underfoot combination rivaling milk and cookies. The double stuff footbed allows your foot to naturally cant inward without dictating a specific cant angle.

### DOUBLE STUFFED FOOT BEDS



## FOOTBED FEEL

Our unique boot constructions are all crafted to deliver a specific kind of ride. Nothing is more important to the response and feel on a board than the foam you are standing on. We have focused a considerable amount of development on building footbeds that are catered to the functional needs of each model.





INTUITION

BRAINFRAME



INTUITION

FORM

MOBILITY



· KINETIK LINER

Firm density liner drives the most energy from a rider into the deck. Responsiveness on rails and stability on big landings are enhanced with a nylon injected support panel over the lateral ankle and lower leg. Instantaneous communication and the utmost control.



FOOTBED FEEL

[ 3 ]



· ONE LINER

ONE

Medium density liner blends mobility and precision board control in a high top cut support. Perforated front end improves feel and comfort, while the bon-perforated heel area promotes supportive response. Balanced performance behind the boat or at the park.



FOOTBED FEEL

[ 3 ]

FRANK

FORM FIT



NETWORK



\_[STAGE 3]

M O B I L I T Y FLEX RATING

- 1 HIGH ABRASION TONGUE
- 2 3D MOLDED TONGUE
- 3 STAGE 3 LINER
- 4 SINGLE LASTED
- 5 DUAL INJECTED TOE CAP
- 6 BASE STABILIZER FOAM
- 7 13% MORE BASELESS
- 8 BUILT IN J-BARS
- 9 PERFORATED FOAM
  10 REINFORCED LINING



1 HIGH ABRASION TONGUE 2 3D MOLDED TONGUE

3 STAGE 3 LINER

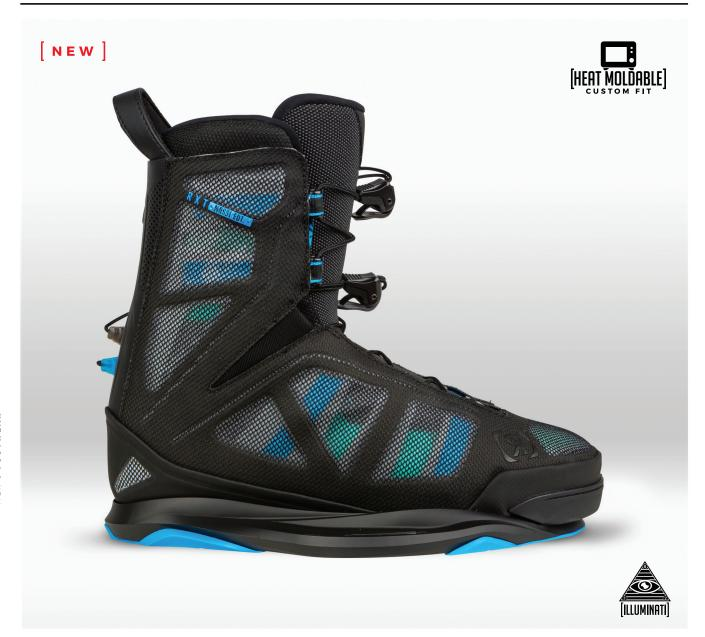
4 BASE STABILIZER FOAM

5 ORIGINAL BASELESS

6 REINFORCED LINING







# RXT BOOT-MASSI EDITION ASYMPLEX®


The pinnacle of modern day wake footwear, our latest addition to the line was constructed to include all of the technology that we could throw at it. Featuring Naked Technology - our Tech Skin" turned inside out. It is the 1st boot created with true breathability inside a permeable strategic structure, and perforations all the way through the liner. Asymmetrical support offering a combination of a soft ankle mobility with supportive foot hold. A bit more heel/toe response than stock Parks model with a similar medial/lateral feel. Technological refinement defined in our most advanced boot ever.


### KEY FEATURES:

-Brainframe Technology
-Naked Technology
-Naked Technology
-Naked Technology
-Naked Technology
-Naud Technology
-Naud Technology
-Naud Technology
-Naud Lock Beams
-Naud Lock Beams
-New Quick Snap Lace Handles
-Feetbelts
-Naud Technology
-Naud T

US	6-7	8	9	10	11	12	13-14
UK	5-6	7	8	9	10	11	12-13
EUR	38-39	41	42	43	45	46	47-48
JAP	24-25	26	27	28	29	30	31-32







### ONE BOOT - POLAR FLASH

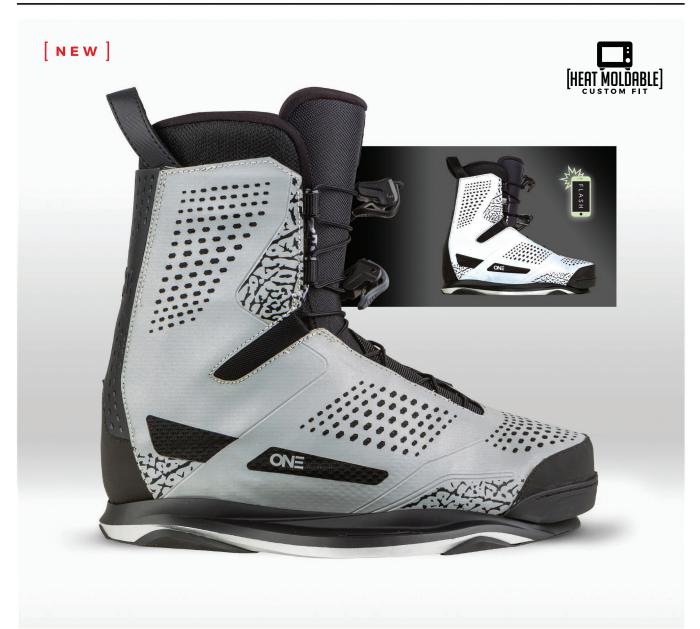
### ASYMFLEX®

Time tested, durability approved, this iconic boot is now built on the most innovative footwear Brainframe platform. Unbelievable fit lined with asymmetrical medium density support. A perfect blend of support and mobility for a ride at the park or a day behind the boat. Colorway inspired by the Northern Lights

KEY FEATURES:
Brainframe Technology ·Totally Rad Foam ·Rad Foam ·Double Stuff Footbed ·Tech Skin ·Intuition + Liner ·Smooth Skin Lining ·Superfabric ® ·Mag Lock Beams ·Front End Perforated Liner New Quick Snap Lace Handles Danny Harf Pro Model
Feetbelts

5121	5121140							
US	6-7	8	9	10	11	12	13-14	
UK	5-6	7	8	9	10	11	12-13	
EUR	38-39	41	42	43	45	46	47-48	
JAP	24-25	26	27	28	29	30	31-32	





# ONE BOOT -FLASH/MIDNIGHT

ASYMFLEX®

Wrapped in a reflective tech skin to enhance your setup. Unbelievable fit lined with asymmetrical medium density support. A perfect blend of support and mobility for a ride at the park or a day behind the boat.


KEYFEATURES:


-Brainframe Technology
-Tech Skin
-Intuition + Liner
-New Quick Snap Lace Handles
-Feetbelts

-Red Foam
-Double Stuff Footbed
-Mag Lock Beams
-Front End Perforated Liner
-Danny Harf Pro Model

US	6-7	8	9	10	11	12	13-14
UK	5-6	7	8	9	10	11	12-13
EUR	38-39	41	42	43	45	46	47-48
JAP	24-25	26	27	28	29	30	31-32







### PARKS BOOT ASYMPLEX®

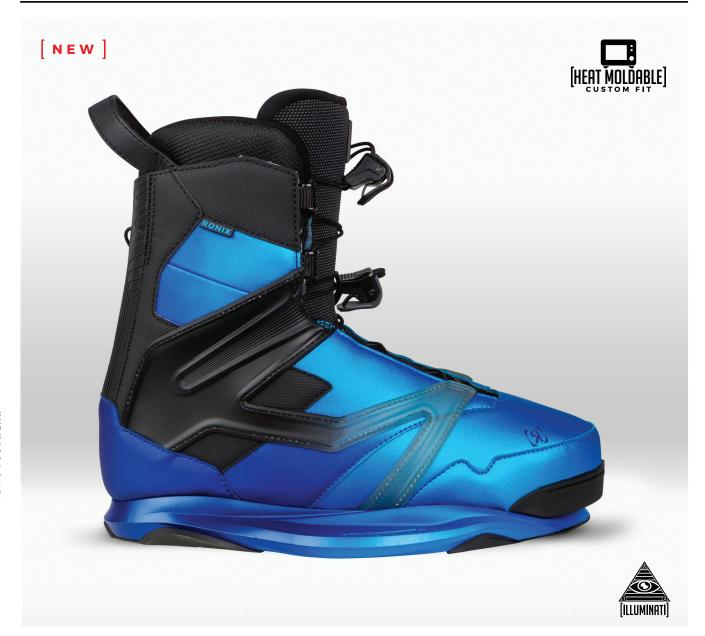
A technical, lightweight masterpiece, Parks Bonifay's signature model set the archetype for space aged boot construction. Asymmetric low cut support allows for unlimited mobility over your board. Both behind the boat and at the park, some riders want to exaggerate their tricks and want a more freestyle oriented boot for the most in side to side freedom without sacrificing support. Built with our groundbreaking footwear technology - the Brainframe. Our revolutionary hardware adapts your lower extremities, like no other hardware ever developed. These come outfitted with our exclusive heat molded custom fit Intuition + liners, so a trip to your local shop offers you custom tailored boots molded to every aspect of your foot. Welcome to the future.

### KEY FEATURES:

-Brainframe Technology
-Heat Welded Upper
-Intuition + Liner
-New Quick Snap Lace Handles
-Feetbelts
-Read Foam
-Double Stuff Footbed
-Mag Lock Beams
-Fully Perforated Liner
-Parks Bonifay Pro Model

3121	SIZINO							
US	6-7	8	9	10	11	12	13-14	
UK	5-6	7	8	9	10	11	12-13	
EUR	38-39	41	42	43	45	46	47-48	
JAP	24-25	26	27	28	29	30	31-32	





### KINETIK ASYMFLEX®

Created for a rider looking for the premier cable boot. Maximize full potential board control with softer flex to the inside, but a more rigid outside, allowing you to really lock in a press. Dominik Hernler's signature boot also uses a a smooth skin liner material making it even easier to get in and out of your boots all day at the electric water wonderland. A Flexform shell design utilizes a structural injection to give a calculated flex and unrivaled park durability. Fully customizable Intuition+ liners paired with our latest footwear breakthrough - the Brainframe. This innovation in fit, function and interchange adapts to the rider's foot and lower leg, like no other. New Superfabric tongue material stands up to endless laps. Generate superior board control on a rail rocking these customizable sex machines.

### KEY FEATURES:

·Brainframe Technology ·Flexform Shell ·Feetbelts ·Rad Foam


-Rad Foam
-Double Stuff Footbed
-Mag Lock Beams
-Laterally Reinforced Perforated Liner
-Dominik Hernler Pro Model Intuition + Liner
Smooth Skin Lining

·Superfabric ®
·New Quick Snap Lace Handles









### FRANK BOOT FLEX®

We took one of our best selling high end boots and upped our game, while dropping the price. This amazingly well rounded boot sits on top of our state of the art Brainframe hardware. Support is focused below the ankle to create a solid connection and hollowed liner ankles allow you to move freely in any direction, while still feeling locked in. Our most affordable high performance Brainframe boot. A perforated softer liner creates enough side to side mobility for a well rounded riding journey. Wrapped in asymmetrical digitally printed art for your pleasure. Can you find the penguin?

#### KEY FEATURES:

REJ FEATURES:

Brainframe Technology

Digitally Printed Upper (with some hidden imagery)

3D Molded Tongue

New Quick Snap Lace Handles


Built in J-Bars

Built fin J-Bars

Bill and Frank's Latest Install

US	6-7	8-9	10	11	12	13-14
UK	5-6	7-8	9	10	11	12-13
EUR	38-39	41-42	43	45	46	47-48
JAP	24-25	26-27	28	29	30	31-32









NETWORK
High end support and the acclaimed Ronix fit in an open toe construction. The most supportive open toe performer in our line-up built with our reactive Stage 3 foam. Footwear that delivers more confidence to the rider and control to the board - yet still has the versatility of fitting multiple feet sizes. With a molded 3-D tongue and using the finest high end foam ingredients this open toe boot proves that you deliver performance and adjustability into one. Download speed unlimited.

- KEYFEATURES:
  Original Baseless
  Stage 3 Liner
  3D Molded Tongue
  Built In J-Bars
  -New Quick Snap Lace Handles
  -New Lace Lock
  -Erik Ruck and Dean Smith Pro Model

US	5-8.5	7.5-9.5	9-11.5	10.5-14.5
UK	4-7.5	6.5-8.5	8-10.5	9.5-13.5
EUR	37-41.5	40-42.5	42-45.5	44-48.5
JAP	23-26.5	25-27.5	27-29.5	28-32.5







COCKTAIL

Want that classic Ronix fit, and don't feel like spending those extra bucks on our heat moldable liners or Brainframe technology? The Cocktail is our most affordable closed toe boot. This new well drink for your lower limbs is preferred by former world champions like Erik Ruck and our cable team. Made with the same high memory foam you would find in our District boot, cut at a lower height, and offering an unreal fit and improved communication between rider and board.

### KEY FEATURES:

- Original Baseless
  Stage 2 Liner
  -3D Molded Tongue
  -Built In J-Bars
  -New Quick Snap Lace Handles
- New Lace Lock Erik Ruck and Dean Smith Pro Model

US	6-7	8-9	10	11-12	13-14
UK	5-6	7-8	9	10-11	12-13
EUR	38-39	41-42	43	45-46	47-48
JAP	24-25	26-27	28	29-30	31-32







### DISTRICT

A quality balance of comfort, adjustability, and durability, the District boot is ideal for those looking for solid support fitting a wide range of sizes. Combines the 3-D molded tongue support and performance of the Network boot with a shell construction similar to our acclaimed comfort-fit Divide boot. The revolutionary Ronix fit at a more affordable value. Your feet will thank you.

### KEY FEATURES:

Original Baseless
-Stage 2 Liner
-3D Molded Tongue
-Built In J-Bars
-New Quick Snap Lace Handles
-New Lace Lock

US	5-8.5	7.5-11.5	10.5-14.5
UK	4-7.5	6.5-10.5	9.5-13.5
EUR	37-41.5	40-45.5	44-48.5
JAP	23-26.5	25.5-29.5	28.5-32.5





### DIVIDE

Ease of entry that will let you save your energy for after you have jumped off the swim deck, but support any level rider would demand once you're on the water. Built with our ultra-light cush Stage I foam, this boot is the lightest boot we have ever made. The finest in ease of entry and open-toe adjustability. The Divide is our most popular open-toe boot outfitted with dual laces for a more customized fit.

### KEY FEATURES:

Original Baseless Stage 1 Liner Built In J-Bars New Lace Lock

US	5-8.5	7.5-11.5	10.5-14.5
UK	4-7.5	6.5-10.5	9.5-13.5
EUR	37-41.5	40-45.5	44-48.5
JAP	23-26.5	25.5-29.5	28.5-32.5





RONIX ILLUMINATI













THE QUIVER OF

SURF

CONSTRUCTIONS

#### FEEL THE DIFFERENCE

From a smooth flow, to strong contact with the water, to warp speed reaction - we have 6 unique constructions for varying styles of surfers.

The most diverse range of cores to help highlight the board's intended riding style.





Made with a similar core to our other more expensive Koal Surfers - the Marsh'mellow' has a slow roasted cook to it and a soft top exterior. The result is our most advanced recreational creation to date with performance aspects and weight of our surf constructed decks, the durability of a softtop, yet produced for surfers on a budget. Your board accidentally slams into a hard object? No worries, its soft exterior won't chip or ding your gel coat the way other traditional constructed decks will.

A new core for 2017 for a rider looking for the most durable technology out there. We make good things, this Modello is one of them. It's light, durable, our most affordable, and most of all its got rhythm. Can't put a price tag on hip swaggering beats.

## THICKNESS

#### THE MOST COMPLETE LINE OF CROSS SECTIONS IN WAKESURFING

Of course constructions and profiles play a massive roll in altering how a surfer rides - but this past off season we spent a lot of time on the cross section thickness. We have surfers ranging as thin as .7" thick all the way up to almost 2" thick. Discover the amount of water stability you can get from a thin profiled board, to the increased push from a thicker platform and anywhere in between. We grouped our surfers into 4 different cross sections each catering to a unique approach on the water.



AVAILABLE ON:



The thickest profile in our range coming in at nearly 2" thick. Rides higher on the water and with more forward momentum than any other surfer. Because it surfs so high on the water and has so much top water speed she sometimes has a mind of her own giving it the appropriate label - Wildride - no 2 turns will ever be the same.



AVAILABLE ON: KOAL TECHNORA POWERTAIL+ KOAL TECHNORA THUMBTAIL+



Has most of the fast push feeling as the Wildride but with a thinner tip for more feel and stability in and out of a turn. As thick of a tail design as a Wildride board for a rider that wants to jump on the gas and get back into the sweet spot of the wake easily - but still has a thin enough front half for it to feel more reliable.



AVAILABLE ON:
HONEYCOMB POWERTAIL
HEX SHELL BLENDER
KOAL TECHNORA THRUSTER
KOAL CLASSIC FISH
KOAL CLASSIC LONGBOARD
MARSH"MELLOW" THRASHER
MODELLO STUB FISH
MODELLO FISH SKIM



A rider that just wants the classic feel of a traditional wakesurf cross section - not too thick - not too thin. Has more feel for the water than it's thicker counterparts, but also has more topwater speed than a skimmer. Eight of our boards use a variation of this thickness for a well diversified ride.



AVAILABLE ON: HEX SHELL SKATE SKIMMER



Nearly 1/3 the thickness of the Wildride category - a board designed to sacrifice some top water momentum for a board that has the most feel with the water. Allowing the rider to surf more like they are on a wakeskate, either using a shallow fin, or no fin at all because the board has so much natural grip with the water and is sitting that much deeper in the water.



## RAILS

#### FROM POWERFULL CUT BACKS TO MELLOW TRANSITIONS

3 different rail designs ranging from riders that like to bury the rail with a stronger cutback - to a design more suited for a chill water sesh.

HARD RAIL

BLENDED RAIL

FULL RAIL

High speed carves for riders that like to really bury the rail.

Accelerated turns combined with a Sunday afternoon cruise rail design.

Smooth, predictable arcs for a classic surf feel.


AVAILABLE ON:
HEX SHELL SKATE SKIMMER
HEX SHELL BLENDER
KOAL TECHNORA THRUSTER 2
MARSH"MELLOW" THRASHER
MODELLO FISH SKIM

AVAILABLE ON: KOAL TECHNORA LUNATIC MODELLO STUBFISH AVAILABLE ON: KOAL TECHNORA POWERTAIL+ KOAL TECHNORA THUMBTAIL+ KOAL CLASSIC LONGBOARD KOAL CLASSIC FISH



HAND SHAPED BY Standley

With nearly 30 years of watersports product development under his belt and well over 1,000 prototypes, Jason is the heart and soul of what any company should strive for in innovation. Responsible for making the first in so many categories over the decades. From the man who shaped the first wakesurf board sold at retail, this year marks his biggest advancement in surfers. For 2017, Jason broke our surfer range down into 4 different profiles, 3 different rail designs, 6 constructions, and 9 new shapes. If it has this signature on it - you know it was created by somebody who understands every aspect of what surfers are truly looking for.





## IT'S NOT ROCKET SCIENCE.

it is the quickest and easiest tooless surf fin system.

INTRODUCING THE NEWEST

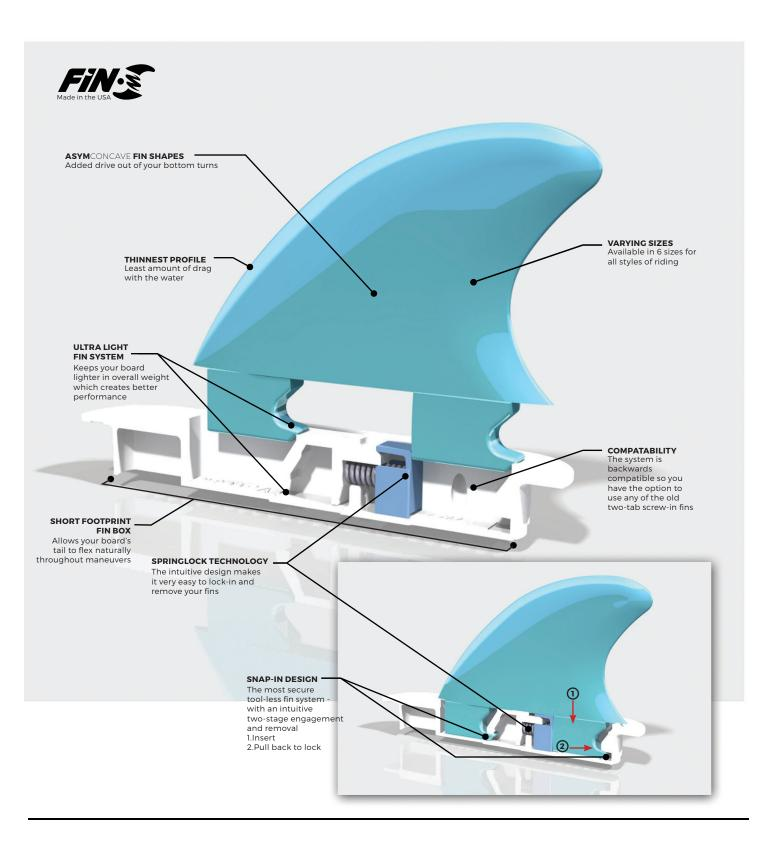


AVAILABLE ON 23 RONIX SURFERS

## FIN-S 2.0 TECHNOLOGY


THE MOST SIMPLISTIC TOOL-LESS SURF FIN SYSTEM

Easily change your fin set-up in just seconds to dial in the performance of your wakesurf board.



#### THE MOST ADVANCED WAKESURF FINS EVER PRODUCED

These new shapes have created the fastest edge transfers and least amount of drag with the water. New for this year, we created 16 new fins all compatible with our new Fin - S attachment system. These fins range in size from a loose skatey 1" all the way up to the 4.5" for the deepest bottom turns us inlanders can create. In addition to 6 new sizes with the cleanest foil out there - they also come in asymmetric design, that have a cupped inside foil which creates noticeably more speed and drive once you initiate a turn. Below is a list of the various sizes and colors we offer to match our new line of surfers.









# MEN'S

An easy guide for any surfer to determine what deck is right for them based on WAKESURF 10 1 and easy guide for any surfer to determine what deck is right for them based on women's surfers check out page 146-147 and for high performance kid's boards check out page 160-161.

#### MORE PUSH



The thickest profile in our range coming in at nearly 2". Rides higher on the water and with more forward momentum than anyother surfer. Because it surfs higher on the water with more top water speed she sometimes has a mind of her own giving it the appropriate label -Wildride - no 2 turns will ever be the same.



Has most of the fast push feeling as the Wildride but with a thinner tip profile the board will feel more stable in and out of a turn. As thick of a tail design as a Wildride board for a rider that wants to jump on the gas and get back into the sweet spot of the wake easily - but still has a thin enough front half for it to feel more reliable.



A rider that just wants the classic feel of a traditional wakesurf cross section - not too thick - not too thin. It has greater feel for the water than its thicker counterparts, but also has more topwater speed then a skimmer.



Nearly 1/3 the thickness of the wildride category - a board designed to sacrifice some top water momentum for a board that has the most in feel with the water. Allowing the rider to surf more like they are on a wakeskate, either using a shallow fin, or no fin at all because the board has so much natural grip with the water sitting that much deeper in the water.


#### • MORE CONTROL

#### THICKNESS DEFINED

We have surfers ranging as thin as .7" thick all the way up to almost 2" thick. The amount of water stability you can get from a thin profiled skate inspired board, to the increased push from a thicker platform or anywhere in between.

#### CORE DEFINED

We make a range of cores with hole shot response out of a turn, others that feel softer and have more connection in the water. Six unique constructions to accommodate any style of feel with the water a surfer is looking for



#### HONEYCOMB

The strongest communication between rider, board, and water. Until you try it - you won't really get the feeling. But if you want to be at one with water - this is it!!

#### MODELLO

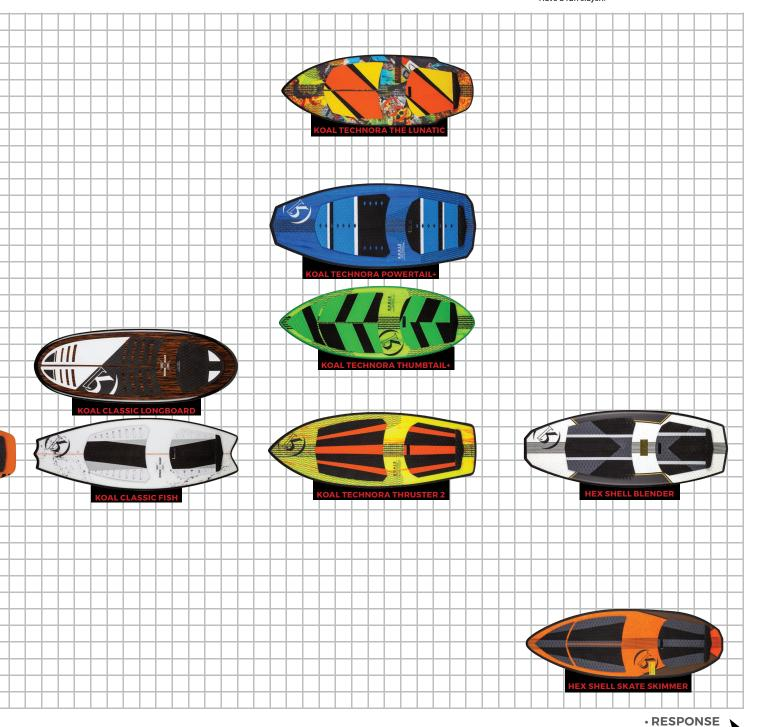
Hip swaggering rhythm between rider and board meets our most rock solid construction. Less prone to dings, and more connection to the water than most of our surfers.

#### MARSH"MELLOW"

The feel of a traditional surfer - the durability of a wakeboard. Using a similar core as our Koal boards, but then wrapped with a soft exterior deck material.

#### EVERYBODY IS DIFFERENT

We encourage you to support your local pro shop and demo our latest line of decks. Have a fun slaysh.




 KOAL CLASSIC
 The building block to a surf
 constructed surfer. Made with the same process and ingredients as your favorite saltwater brethren. A lightweight high end core.

#### KOAL TECHNORA

Bridging the gap between Hex Shell response, and the classic surfboard ride. Using the same core as the Koal Classic, but adding Technora laminates in certain areas of the board to for greater drive and response thru a turn

#### · HEX SHELL

The most responsive construction we have ever tested. Made out of a mold, and then wrapped in core matte for a torsionally stiff layup unlike any other.





### POWERTAIL

Our most advanced core delivers the strongest connection between water, board and rider, meets our best selling shape. A wide stable platform with a high end kick. The Powertail shape combines the stable aspects of a Longboard, the bottom turn drive of a Thruster, and the ability to air out like no other board you have ridden. For surfers looking for a stable shape that has the speed needed even with smaller boat wakes, and a must in the quiver for high end riders. New for this year, we added Technora for increased response. Another reason to chase the endless summer.

- KEYFEATURES:

  Machined EVA concave pads with arch support and extra tall tail kick
  Ronix exclusive tooless Fin-S 2 system
  Fiberglass cupped asymmetrical fins
  -1 symmetric 2.5" and 2 asymetric 3.5"
  Handmade by Robots
  Vacu

SIZE	AREA (Sq Inches)	HEIGHT (Inches)	ROCKER (Angle/Arc)	CENTER (Inches)	WEIGHT RANGE
4'5"	959	3.6nose-0.2tail	16/Late	21.8	Any Size
4'11"	1067	4,2nose-0,2tail	16/Late	21.8	Any Size









## SKATE SKIMMMER

The closest we have come to making a wakeskate into a surfer. A brand spanking new hot, off the press skate influenced skimmer. A shape designed by arguably our sport's greatest skater - Reed Hansen - creating the board feel and release he was looking for in this crossover shape. Our thinnest board went on a diet in the offseason and got even more slender for a more reactive rail with a lighter design for more contact and feel. Perfect your ollie and session easier shove-its from this skate inspired shape and concave top deck. A new shape that opens up a whole new spectrum of tricks.

- KEYFEATURES:

  Machined EVA concave pads with arch support and extra tall tail kick
  Ronix exclusive tooless Fin-S 2 system

  I Fiberglass symmetric 2.5° fin

- Handmade by Robots
   Vacuum bagged with epoxy resin

SIZE	AREA (Sq Inches)	HEIGHT (Inches)	ROCKER (Angle/Arc)	CENTER (Inches)	WEIGHT RANGE
4'3"	883	2.0nose-0.2tail	10.3/Late	20.5	Any Size
4'9"	920	2.2nose-0.2tail	10.3/Late	20.5	Any Size









### BLENDER

The Blender combines several ingredients of our most popular models. Want the stability of a long-board, the added boost off the lip from a Powertail, and the sharpest rail for the strongest edge hold available? Overall it rides similar to a Powertail - but comes with a sharper edge for a quicker reacting edge response. A shape that can really hook up on rail when you want it to, yet has more surface area for that toes on the nose stability, a super wide tail platform for effortless airs, and our most responsive construction. Now you'll have a new bucket list of aerials to check off.

- KEYFEATURES:

  · Machined EVA concave pads with arch support and extra tall tail kick

  · Ronix exclusive Fin-S 2 System

  · Fiberglass cupped asymmetrical fins

  · 1 symmetric 3.5" and 2 asymetric 4"

  · Handmade by Robots

  · Vacuum bagged with epoxy resin

DOARD SPECS									
SIZE	AREA (Sq Inches)	HEIGHT (Inches)	ROCKER (Angle/Arc)	CENTER (Inches)	WEIGHT RANGE				
4'2"	873	3.6nose-0.2tail	26.5/Late	21	Any Size				
4'7"	961	3.6nose-0.2tail	26.5/Late	21	Any Size				
5'1"	1066	3 Annse A Stail	26.5/Late	21	Any Size				









## KOAL POWERTAIL+

In wakesurfing there is a movement towards thicker profiled boards. This has a tendency to make the board ride higher on the water, have more drive up the wake, and create an easier ability to air off the lip. New for this year we took our best selling shape and stayed with the standard thickness in the nose area for solid contact with the water, then gradually went thicker thru the center to the tail of the board. The result is a high end surfer that can easily be ridden on small waves, and has the ability to air out on bigger wakes using the new Eight.3 Wakesurf Shaper. The Powertail get its name from its super wide profile and combines the stable aspects of a Longboard, aspects of the bottom turn drive of a Thruster, and the ability to boost airs. The perfect option for riders looking for a stable shape that has the speed needed even with smaller boat wakes, and a new school shape for those high-end riders looking for added drive.

#### KEY FEATURES:

- Machined EVA concave pads with arch support and extra tall tail kick Ronix exclusive Fin-S 2 System
- Fiberglass cupped asymmetrical fins
   1 symmetric 3.5" and 2 asymetric 4.5"

- Handmade by Robots
   Vacuum bagged with epoxy resin

SIZE	AREA (Sq Inches)	HEIGHT (Inches)	ROCKER (Angle/Arc)	CENTER (Inches)	WEIGHT RANGE
4'5"	959	3.6nose-0.2tail	16/Late	21.8	Any Size
4'11"	1067	4.2nose-0.2tail	16/Late	21.8	Any Size









## KOAL THUMBTAIL+

New for this year we took Danny Harf's signature deck and stayed with the standard thickness in the nose area for solid contact with the water, then gradually went thicker thru the center to the tail of the board. The result is a high end surfer that can easily be ridden on small waves, and has the ability to air out on bigger wakes using the new Eight.3 Wakesurf Shaper. This Thumbtail design combines the skate like feel of a skimboard with the rail design of a classic surf board - hand wrapped in our responsive Technora material. Experience easier shove-its from this skate inspired profile and concave top deck. Designed to be ridden both switch and regular with a semi twin outline, a machined pad covering the entire top deck. A thicker profiled new school shape blending a looser feel for easier 360's and the extra speed to air off the face of the wake endorsed by X Games royalty - Danny Harf.

- KEY FEATURES:

   Machined EVA concave pads with arch support and extra tall tail kick

   Ronix exclusive Fin-S 2 System
- · 1 Fiberglass symmetrical 3" fin · Handmade by Robots
- · Vacuum bagged with epoxy resin

SIZE	AREA (Sq Inches)	HEIGHT (Inches)	ROCKER (Angle/Arc)	CENTER (Inches)	WEIGHT RANGE
4'4"	783	1.7nose-0.2tail	8.4/Late	19.9	Any Size
4'10"	920	2.0nose-0.2tail	8.4/Late	21	Any Size















### THE LUNATIC

Ever have that one buddy - you spend the day with him/her and it could either be filed in the Hall of fame on the fun meter, or give you a night in the can? This is that spectrum in a surfer. Our thickest profiled board rides insanely high on the water with more top water speed and anxiety than any board we have ever tested. This hotbed of emotion can't sit still - because its perched so elevated from the waterline with minimal friction and the most in break away speed. This type of top water speed also means she has a mind of her own - but without dunking and doing the always annoying wakesurf bail for no reason. This means no turns are the same, predictability is a word never used, and a curious thought will take place during your ride of 'what's next?' Sound a little mellow dramatic? Maybe - but this really is the wildest ride we have ever been apart of.

- KEY FEATURES:

  · Machined EVA concave pads with arch support and extra tall tail kick
  · Ronix exclusive tooless Fin-S 2 system
- · Fiberglass cupped asymmetrical fins
- 1 symmetric 3.5" and 2 asymetric 4.5" · Handmade by Robots
- · Vacuum bagged with epoxy resin
- BOADD CDECC

	KD SP	LCJ			
SIZE	AREA (Sq Inches)	HEIGHT (Inches)	ROCKER (Angle/Arc)	CENTER (Inches)	WEIGHT RANGE
4'3"	819	1.8nose-0.2tail	19"/Late	21	Any Size
4'8"	900	1.9nose-0.2tail	19°/Late	21	Any Size
5'1"	988	2.1nose-0.2tail	19'/Late	21.5	Any Size













## KOAL THRUSTER 2

Another high end performer that received a major facelift this year. This stealth creation comes with a sharper rail, bevel and bottom channels. The result... high speed maneuverability. Whether you are looking for more drive up the face of the wake, or added glide as you learn to ride without a rope - this is the fastest and hardest charging line of boards we have created in our many swells of producing high end surfers. Thought you knew what a wakesurfer was capable of? This electric Thruster is hands down the most responsive surfer we have ever tested - more bite in your bottom turn yet still has a quicker release off the peak. This speedy squash tail deck was conceptualized by a legend who grew up switching between salt and freshwater carves - Parks Bonifay.

- KEYFEATURES:

  Machined EVA concave pads with arch support and extra tall tail kick
  Ronix exclusive Fin-S 2 System

- Fiberglass cupped asymmetrical fins
  -1 symmetric 3.5" and 2 asymmetric 2.5"
- · Handmade by Robots

SIZE	AREA (Sq Inches)	HEIGHT (Inches)	ROCKER (Angle/Arc)	CENTER (Inches)	WEIGHT RANGE
4'7"	896	3.1nose-0.2tail	21/Late	20,3	Any Size
5'1"	999	3,4nose-0,2tail	27/Late	20.4	Any Size
5'7"	1103	3.7nose-0.2tail	27/Late	20.5	Any Size













## KOAL CLASSIC LONGBOARD

Let's hit the E-brake on the 21st century hustle. Sometimes you need to quit updating your social media site, replying to the "what did you do last night?" text, and on August 12th, our self proclaimed go ride day, even school and work should be taking a rain check. Sometimes you need those days and a product to remind us all of why there is no feeling like riding sideways on the water. The thickest, most buoyant surf constructed board in our range has a full rail with a forgiving soft bevel. The result is our most stable, easy going, soul turn special that is even more forgiving for a Sunday afternoon cruise. Crab a couple of your favorite chums, regardless of the surfer's size or boat wake, and experience the endless wave of this design.


#### KEY FEATURES:

- · Machined EVA concave pads with arch support and extra tall tail kick
- · Ronix exclusive Fin-S system · Fiberglass cupped asymmetrical fins

- 1 symmetric 4.5"
   Handmade by Robots
   Vacuum bag with epoxy resin

#### BOADD SPECS

BOARD SPECS									
SIZE	AREA (Sq Inches)	HEIGHT (Inches)	ROCKER (Angle/Arc)	CENTER (Inches)	WEIGHT RANGE				
4'10"	1064	3.5nose-0.2tail	10.3/Late	21.5	Any Size				
5'4"	1179	3.9nose-0.2tail	10.3/Late	21.5	Any Size				





CORE

THICKNESS







## KOAL CLASSIC FISH

Our longest running high end sufers. Not sure if you need something loose and skatey, extra reactive, or a mellow Sunday cruise - and just want an overall fun shape? A fish profiled "fun" board with a deep swallow tail that can easily break free on the top of the lip, yet has the bottom turn drive to get you there quickly. A versatile swallowtail design for toes on the nose stability, frontside airs off the lip performance, and big cutbacks on the wake. New for this year, we added a wider more stable nose design, and a faster rockerline. This speedy shape rides high on the water with a full rail and our exclusive machined core creating more glide speed. Available in 3 lengths covering the spectrum of riders and wake sizes. The Koal's shape and construction is a perfect ride for us inlanders with wake slashing versatility. The Koal Fish is our most universal surfer using bits and pieces of bits and pieces of most of our other boards.

- KEY FEATURES:


  · Machined EVA concave pads with arch support and extra tall tail kick
- · Ronix exclusive Fin-S system · 2 4" and 1 3" symmetric fins
- · Handmade by Robots · Vacuum bagged with epoxy resin

SIZE	AREA (Sq Inches)	HEIGHT (Inches)	ROCKER (Angle/Arc)	CENTER (Inches)	WEIGHT RANGE
4'6"	810	3.6nose-0.2tail	26.5/Late	20.6	Any Size
5'	1000	4.2nose-0.2tail	26.5/Late	21.6	Any Size
5'6"	1100	4.8nose-0.2tail	26.5/Late	21.6	Any Size











## MARSH"MELLOW" THRASHER

A similar shape to our most high end performing deck - The Thruster - just constructed with a more impact proven layup. A soft top construction combines the best elements of speed, weight and durability. Made with a similar core to our other more expensive surfers - this Thrasher has a unique glass lay up and a soft top exterior. The result is our most advanced recreational core to date since it has most of the performance and weight aspects of our surf constructed decks, the durability of a soft top, yet produced for surfers on a budget. Your board accidentally slams into the boat? No worries, its soft exterior won't chip or ding your gel coat the way other traditional constructed decks will. We don't want to play favorites - but if you're reading this right now - this top water traveling speedy, lightweight, durable series has a little soft spot in our engineer's hearts. We spent four seasons developing this adjustable fin rope-less water device.

- KEYFEATURES:

  · Machined EVA top deck with kick tail
  · 2 2.3" & 1 2.9" Black Polycarbonate fins
  · Handmade by Robots
- · Vacuum bagged with epoxy resin

#### BOARD SPECS

BOARD SFECS									
SIZE	AREA (Sq Inches)	HEIGHT (Inches)	ROCKER (Angle/Arc)	CENTER (Inches)	WEIGHT RANGE				
4'8"	879	3.8nose-0.2tail	26.3/Late	20.1	Any Size				
5'2"	1003	4.2nose-0.2tail	26.3/Late	20.7	Any Size				





THICKNESS





## MODELLO STUB FISH

We think this new series would do really well on that dance competition show. Reason why? Every time we tested the prototypes, the board was always in unison with the rider. It never pushes in front of the rider driving up the wake, falls behind in the bottom turn, and pretty much predicts when you're about to shift your weight for a new slaysh. She just brings out a certain inner harmony most only get while doing doing the salsa to La 33 performing Pantera Mambo - now that's a rhythm song. And oh yeah it is a lighter layup of our signature wakeboard durability construction. The Stub Fish shape has a longboard feel to it, but with the added release of a Koal Fish. Did we already mention how much rhythm this crossover longboard/fun board has? Last but not least - our most affordable value.

## KEY FEATURES: Concave top deck with kick tail

- New rear and front pad design
  1- 2.9" Black Polycarbonate fin
- · Lightweight wakeboard construction

SIZE	AREA (Sq Inches)	HEIGHT (Inches)	ROCKER (Angle/Arc)	CENTER (Inches)	WEIGHT RANGE
4'8"	1000	3,6nose-0,2tail	26°/Late	21,5	Any Size









## MODELLO FISH SKIM

The goal of this new shape was to create a more affordable, more durable, rhythm like nothing you've ever ridden with the feel of a fish/fun surfer, mixed with a skim like skate feel, without sacrificing lightweight overall surf performance. The creators of the first ever compression molded surfer - proudly present our most performance oriented Modello surfer. Who says you can't make a high end surfer out of wakeboard technology?

- KEYFEATURES:
  Concave top deck with kick tail
  New rear and front pad design
  3-2.9' Black Polycarbonate fins
  Lightweight wakeboard contruction

20,1112 01 200									
SI	ZE	AREA (Sq Inches)	HEIGHT (Inches)	ROCKER (Angle/Arc)	CENTER (Inches)	WEIGHT RANGE			
4'9	?*	923	2.3nose-0.2tail	21°/Late	20.5	Any Size			


















BOOMSTICK
The heavyweight guardian bi-level Boomstick is composed of a solid, snappy, skatey, eco-friendly, super saucy wood with a smooth concave, making it easier to always land on the bolts. Several dusks and dawns ago, Reed Hansen and the boys sourced some lively materials to throw in a 14 lb. stockier skate, offering more board control, both on the water and leaving it with this added weight. A bi-level shape creates a more consistent, quicker swing weight than a traditional single level skate, yet still has the stability for somebody just taking the drop. Having a top deck separated from the water line means that if a skater is off axis they will have a greater chance of recovery with the 2 decks working independent of one another. Our most advanced technology, ridden by arguably our sport's greatest skater - yet still has the swing weight and balance points that work for first timers. Comes with a lively Paulownia bottom deck, and a stiffer Maple top deck.

# KEY FEATURES: · Hybrid Rocker · Compression Molding · Sintered Base

- · ABS Sidewall · 2 .8" Wakeskate Fins
- · Reed Hansen Pro Model

#### SIZING

0121110					
SIZE	AREA (Sq Inches)	HEIGHT (Inches)	ROCKER (Angle/Arc)	CENTER (Inches)	WEIGHT RANGE
40"	594	1.8	8.2/Blended	15.4	Up to 165 lbs.
42"	577	1.9	8.2/Blended	15.4	Up to 180 lbs.
44"	594	2	8,2/Blended	15.4	155 lbs, and Up











ELECTRIC COLLECTIVE

Created with a smooth, explosive lift similar to the Boomstick, with built in concave/kicktail for skaters looking for the stability and board control of our Hoverboard on a tighter budget. Without being anymore sensationalized than we already are, we think we found a way to bottle the emotion of the "it" factor. A certain electrifying marine dance that our forefathers could only dream of.


# KEYFEATURES: - Hybrid Rocker - EVA Top Deck - Moderately Obese Technology - Two .8" Wakeskate Fins

#### **SIZING**

SIZE	AREA (Sq Inches)	HEIGHT (Inches)	ROCKER (Angle/Arc)	CENTER (Inches)	WEIGHT RANGE
41"	567	1.8	8.2/Blended	15.4	Up to 180 lbs.
43"	594	1.9	8.2/Blended	15.5	155 lbs. and Up









[DIRECTIONAL]

- giving you the stability of your favorite longboard to shred an effortless cutback. It's not always about the wake - sometimes it's the path you take to get there. Upshift a gear with the most affordable, fast, and reliable ride in our line. A 3 fin design ready to bury the rail.

# KEY FEATURES: Blended Rocker EVA Top Deck The Only Skate Of Its Kind Made With Good Vibes Two .8" Wakeskate Fins

#### SIZING

SIZE	AREA (Sq Inches)	HEIGHT (Inches)	ROCKER (Angle/Arc)	CENTER (Inches)	WEIGHT RANGE
40"	594	1.8	8.2/Blended	16.2	Up to 180 lbs.
42"	623	1.9	8.2/Blended	16.2	155 lbs. and Up
44"	653	2	8.2/Blended	16.2	165 lbs. and Up





#### VEST INGREDIENTS

FORM FIT AND FUNCTION FOR EVERY RIDER





#### · COAST GUARD APPROVED

Safety doesn't take a vacation. With every new jacket design we continue to take a little extra out of the weight and add a little more in the mobility category. This year is no exception with the Capella 2 - a jacket that pushes innovation boundaries but still has enough flotation to meet the safety requirements.



#### 4 WAY STRETCH

A material that moves in any direction when you do.



#### · GLIDESKIN

We live in a world that likes bling. Glideskin is shiny. Which makes it cool and relevant.



#### · THERMAL INSIDE LINER

Quite arguably the greatest creation since we came up with the Capella vest. A material that feels extra comfy when you try it on dry, and dries quicker than a standard material.



#### · LONGER TORSO

Roughly 2" longer than a standard fitting jacket.



#### CYLINDRICAL CONSTRUCTION

There is a homie named Capella from back in the day. He knew the earth was round. We ripped off his theories and made our vests round. A cylinder fit that curves to your body unlike any flat vest.



#### · IMPACT JACKET

Riding in close proximity to a shoreline, shallower waters - or just like being one of those water rebels. We have a complete line of extra lightweight, mobile jackets. They aren't approved by the law - but they do get a thumbs up in the added freedom department.



#### · 2-WAY STRETCH

A material that moves side-to-side when you do.



#### · PERFORATED ARIAPRENE

The lightest, most breathable material in our line.



#### · RONIX ARMOR FOAM

A new super dense shock absorbing foam to reduce the impact of bails at a cable park.

Made by Zote Foam.



#### · STANDARD TORSO

Based around the symmetry of a standard chest size.



#### WATER RESISTANT LINER

You know that annoying face you make when you have to try on your buddy's wet life jacket? Not no more. We created a liner that greatly reduces water seeping into a jacket, and most importantly the weird face.

# HOW IT FITS:

Tall and lanky, extra mobility, standard frame, wider profile - whatever your need is for 2017, we have created 3 specific styles to have your back.

#### **CAPELLA 2.0 CGA FIT**

We took the best fitting CGA vest and made a new custom tailored fitting version for lengthier torsos. Also improved upon the flex zones with Asymmetrical grooves going opposite the segmentation for the most in mobility. The best fitting longer vest in watersports - nobody wants to see your belly button anyway.

#### CAPELLA CGA FIT

The first CGA vest that really adapts to the rider's curvature with a cylindrical design. This round curvature creates more of a form fitting area complete with our X segmentation for improved flex zones.

#### **COVERT CGA FIT**

A traditional fitting CGA vest with large arm holes and segmentation for an all around mobile jacket.

## CAPELLA 2.0 FIT



#### CAPELLAFIT CGA LIFE JACKET

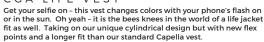
#### COVERTFIT CGA LIFE JACKET







## ONE CAPELLA 2.0





#### KEY FEATURES: • Custom Tailored Fitted Vest

- Fills More Voids Than Ever Before
   Cylindrical Construction
- Asymmetrical Segmentation
   Water Resistant Liner
- Glide Skin
   Two Way Stretch Neoprene
- Fits For Longer Torsos
   2 Buckles / 1 Zip Closure
- · Coast Guard Approved · Available In S XXL



# FORESTER CAPELLA 2.0

We are not sure if there is a big arborist wakeboarding crossover - but in the chance that there is - we proudly present the Forester - innovation for lengthier torsos or those who just want a longer/thinner profiled vest.

#### KEY FEATURES:

- Custom Tailored Fitted Vest
  Fills More Voids Than Ever Before
- · Cylindrical Construction
- Asymmetrical Segmentation
- · Water Resistant Liner
- Two Way Stretch Neoprene
- · Fits For Longer Torsos · 2 Buckles / 1 Zip Closure
- · Coast Guard Approved · Available In S XXL

## DRIVER'S ED CAPELLA 2.0

You might still have to drive with your parent - but you will have the most innovative new design in a Coast Guard Life Jacket.

#### KEY FEATURES:

- · Custom Tailored Fitted Vest
- Fills More Voids Than Ever Before
   Asymmetrical Segmentation
- · Water Resistant Liner
- Two Way Stretch Neoprene
- · 2 Buckles / 1 Zip Closure · Coast Guard Approved
- · Teen 90-120Lbs

#### CAPELLA 2.0 SIZING

1	
Small	31"34"(79cm-86cm)
Medium-	34"37"(86cm-94cm)
Large	— 37"40"(94cm-102cm)
X-Large —	—40"43"(102cm-109cm)
XX-Large —	-43"46"(109cm-117cm)





Parks Bonifay is round - whoa we aren't creating blasphemy towards the chosen one and living legend of our sport - we've all got a cylinder curvature to ourselves and this hot rod just highlights it more than anything out there. Fits around your torso like no other flat constructed jacket.

#### KEY FEATURES:

- · Cylindrical Construction · The Original Round Vest
- · X-Technology · Perforated Ariaprene
- · Two Way Stretch Neoprene · Fits Standard Torso
- · 2 Buckles / 1 Zip Closure Coast Guard Approved
- · Available In S XXL





## PULSE CAPELLA CGA LIFE VEST

Want an amazing curved fitting life jacket without the pro model or tree hugger association? We proudly present to you the stealthy Pulse.

#### KEY FEATURES:

- · Cylindrical Construction · The Original Round Vest
- · X-Technology · Glide Skin
- · Two Way Stretch Neoprene · Fits Standard Torso
- · 2 Buckles / 1 Zip Closure · Coast Guard Approved
- Available In S XXL

#### CAPELLA SIZING

Small-31"34"(79cm-86cm) -34"37"(86cm-94cm) Medium -37"40"(94cm-102cm Large 40"43"(102cm-109cm) X-Large XX-Large -43"46"(109cm-117cm)





## COVERT


Without a heavy sigh, this vest is a flat traditional construction - but it is has something else - je ne sais quoi. You see this little floatable tiger has a spirit that is just undeniable and comes in at our most affordable value.

#### KEY FEATURES:

- · Standard Segmentation
- · Water Resistant Liner
- · Glide Skin
- Two Way Stretch Neoprene
   Fits Standard Torso
- · 2 Buckles / 1 Zip Closure · Coast Guard Approved
- · Available In S 3XL

#### COVERT SIZING

Small —	- 33-36"(84-92cm
Medium	- 37-40"(93-102cm
Large —	- 41-44"(103-112cm
X-Large ———	45-48"(113-122cm
XX-Large ——	49-52"(123-132cm
3X-Large ——	53-56"(135-142cm



#### **HOW IT FITS:**

We like rebels - always being edgy doing some wild stuff. Well we have defined these maritime nonconformists into 3 different groups of fit.

## PARKFIT

#### PARK IMPACT JACKET FIT

Did you know that 68% of fresh water on earth is in glaciers? Oh yeah, did you also know that we have a cable jacket that has armor foam in it? We developed a ergonomically correct, new super dense material to help protect your chest from those unfriendly smacks at the park, without the loss of flexibility. Life at the park is just better with impact resistant zones.

#### CUSTOM IMPACT JACKET FIT

Innovative 4 way stretch zones and a cutline unlike any other jacket. For a rider that wants an impact jacket to form to their body like it was custom tailored – the inspiration behind the Capella 2.

#### ATHLETIC IMPACT JACKET FIT

If you rock an impact jacket you should have that hot rod looking sleek and stealth. A slimmed down version of our other water garments.



## CUSTOM FIT

## ATHLETIC FIT







#### KINETIK PARK EDITION

#### IMPACT JACKET

The park kingpin has new super dense, impact resistant zones to help protect your chest from those unfriendly smacks at the park, without the loss of flexibility. Life at the park

#### KEY FEATURES: • Custom Tailored Fitted Vest

- Cylindrical Construction
   Ronix Armor Foam Panels made by Zote Foams
- · Four Way Stretch Neoprene · Thermal Inside liner quick dry
- · 2 Buckles / 1 Zip Closure Non Coast Guard Approved
- · Available in S XL

#### IMPACT SIZING

31"34"(79cm-86cm) Small-Medium -34"37"(86cm-94cm) Large--37"40"(94cm-102cm) -40"43"(102cm-109cm) X-Large-43"46"(109cm-117cm) XX-Large





#### ONE CUSTOM FIT

IMPACT JACKET

Think of it is an Intuition Liner for your belly. Forms to your chest like no other water

#### KEY FEATURES: • Custom Tailored Fitted Vest

- Perforated Ariaprene
   Four Way Stretch Neoprene Reversible
- · 1 Zip Closure
- · Non Coast Guard Approved · Available in S - XL









## PARKS ATHLETIC CUT

IMPACT JACKET

Our most slender fitting jacket sure is sporty with our honeycomb perforated Ariaprene and filightweight foam.

#### KEY FEATURES:

- Perforated Ariaprene
- Four Way Stretch Neoprene
   Reversible
- · 1 Zip Closure
- Non Coast Guard Approved
- · Available in S XXL









## PARTY ATHLETIC CUT

IMPACT JACKET


Party and athletics in one? Just trust us - at the end of flotilla season you will know why.

#### KEY FEATURES:

- Four Way Stretch Neoprene Reversible
- · 1 Zip Closure
- · Non Coast Guard Approved
- · Available in XS XXL




























#### R8 80ft


# KEY FEATURES: Ultra Thin Round PVC Coated Cover 100% Dyneema Core Abrasion Free, Snag Resistant Cover 85ft Total Length Including Handle One 55ft Section Seven Total Take Off Sections One - 10ft Take Off Sections Four - 5ft Take Off Sections Two - 2ft Take Off Sections Color Options: Yellow, Blue, Orange, Green

#### R6 80 FT

- KEY FEATURES:
  Square Shape PVC Coated Cover
  100% Dyneema Core
  Abrasion Free, Snag Resistant Cover
  85ft Total Length Including Handle
  One 60ft Section
  Five Total Take Off Sections
  Three 5ft Take Off Sections
  Two 2.5ft Take Off Sections
  Color Options: Neon Blue, Neon Green,
  Neon Yellow, Neon Orange















Assorted Colors

· Solin 75ft Mainline With 5-Sections
• Assorted Colors







## PU SURF ROPE

## KEY FEATURES: • PU Synthetic Leather Wrap Cover • Nylon Semi Barlock (Anti-Roll)

- Hide Grip With 3D Molded Pattern For An Extra Tacky Grip
   Inside EVA For Flotation

- Insude EVA FOLTOLATION
   3mm Thick Memory Foam
   1.15' Handle Diameter
   25ft With 4-Sections
   2ft Bungee Section Helps You Get Into The Pocket Faster



## STRETCH SURF ROPE

## KEY FEATURES: · Hide With Embroidery Grip

- · 3mm Thick Memory Foam · 1.15" Handle Diameter
- · 7" Foam Floats For Flotation · 25ft W/4-Sections
- 2ft Bungee Section Helps You Get Into The Pocket Faster
   Assorted Colors



## SURF ROPE

- KEY FEATURES: ... 5 4" Diameter Knots With Foam Floats For Hassel Free Riding
- · 25ft 3 braided sections Assorted Colors



Bring on the flotilla - that's what we call a big boat tie up  $\cdot$  8" diameter by 18" long

- · Small inflation valve · 4ft mooring line
- $\cdot$  Easy storage when deflated



#### WEBBING BOAT DOCK TIE

· Adjustable in length from 3ft to 6ft



#### TRAILER BOAT GUIDES

- Endorsed by boaters of The Braille Aquatic Association. Available in 3ft and 4ft



#### (A) LINKS WHEELIE PADDED BAG

Imagine if there was a traveling utensil that magically wasn't categorized as a board bag at the airport because it looked like a golf bag and wasn't considered oversized when you checked it in on the plane, saving some oversized bucks? · TSA Approved Combination Lock

- · Durable Padded Shell
- · Wheelie Transportation With Dual End Carry Handles
- · 2 External And 1 Internal Pockets
- · Zippered Pockets
- · Heavy Duty YKK Zipper
- · Fits Any Size Ronix Wakeboard

## (B) COLLATERAL NON-PADDED BAG

Other companies may claim their products are tighter but ask yourself, are their boots the original baseless design that are much comfier and lighter? We also have a really nice unpadded board bag at an affordable value.

- · Internal Pockets
- · Shoulder Strap · Fits Any Size Ronix Wakeboard

#### BUZZ BACKPACK

It's cool, and it has pouches and stuff. These dudes thought it looked spacey so they named it after that one guy.

#### DEMPSEY SURF BAG **(D)**

Twice as much padding as any of our board bags. We want to make sure your surf constructed Honeycomb Powertail+ can get there safely. Super Durable Padded Shell

- · Shoulder Strap
- · Fin Protector
- · External Pocket
- · 2 Sizes: Pointed Nose Up To 5ft / Round Nose Up To 6.2ft

#### LINKS BACKPACK PADDED BAG

All the same features as the other Links Bag - just the wheels have been substituted for shoulder straps.

- Durable Padded Shell
   Backpack Shoulder Strap
- · 2 External And 1 Internal Pockets
- · Zippered Pockets
- · Fits Any Size Ronix Wakeboard

#### (F) OGIO/RONIX TRAVEL LUGGAGE

Wide Mouth Main Compartment Opening Mesh Organization Dividers With Zippered Pockets Smooth Ride Urethane Wheels

-Telescoping Pull Handle -600D Polyester Pindot -29"H x 16"W x 13"D

## (C) SQUADRON HALF PADDED BAG

A semi-padded board bag with enough features to leave your board with a smile on her face every time you stash her back in the closet.

Durable half padded shell

- · Shoulder strap · 2 External pockets
- · Fits any size Ronix wakeboard

#### BULWARK NEO-SLEEVE BAG

Think of it as a jimmy for your board. A responsible choice at our most affordable value

- · Prevents Unprotected Traveling Dings
- · Shoulder Strap
- · 2 Sizes: Up To 136cm / Up To 146cm

#### SLEEPING BAG SURF SOCK

Protect your favorite fragile aquatic slasher from the obstructions of your day to day rigors.

· 2 Sizes: Pointed Nose Up To 5.1ft / Round Nose Up To 6ft

#### BATTALION PADDED BAG

A padded traveling den. Roomy enough to fit all of your stash.


- · Durable Padded Shell
- · Shoulder Strap
- · 2 External And 1 Internal Pockets
- · Fits Any Size Ronix Wakeboard











## DOME DEVICES

- BTEQUILA SUNRISE

  Mesh Snap Back Hat Adjustable
- © EL PRESIDENTE FITTED HAT
- THE DOM 5 PANEL
- E FORESTER

## CLOTHING

- F MEGA CORP TEE
- © MEGACORP HODDIE

  PULLOVER BLACK
   Available in S XXL
- THE SALVATOR

  ZIP WATER RESISTANT

  Available in S XXL
- DRINK KOOZIE

  Keep that beverage nice and cold.
  Reversible






## STUFF


- A BEACH TOWEL
- 8:12 BACK SEAT QUICK DRY TANK
- BLACK CAMO UV QUICK DRY T-SHIRT
- (D) BLACK CAMO UV QUICK DRY HOODIE

- E GALAXY QUICK DRY TANK
- FHONEYCOMB PUMPERPERSON

  TIGHT & RIGHT BOARDSHORTS

  Available in 30, 32, 33, 34, 36
- MARIANO STRIPES
  TIGHT & RIGHT BOARDSHORTS
  Available in 30, 32, 33, 34, 36



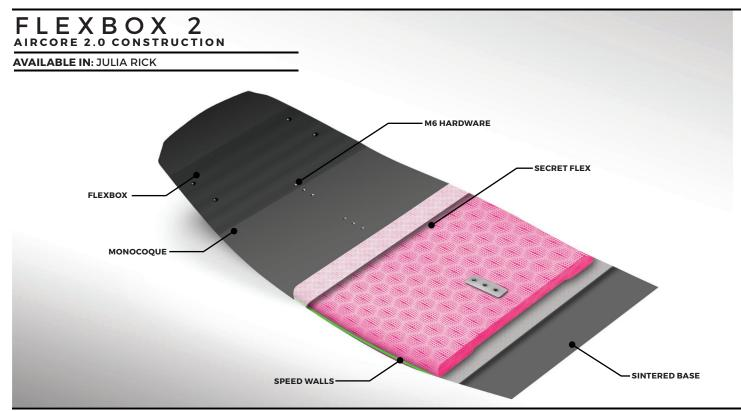




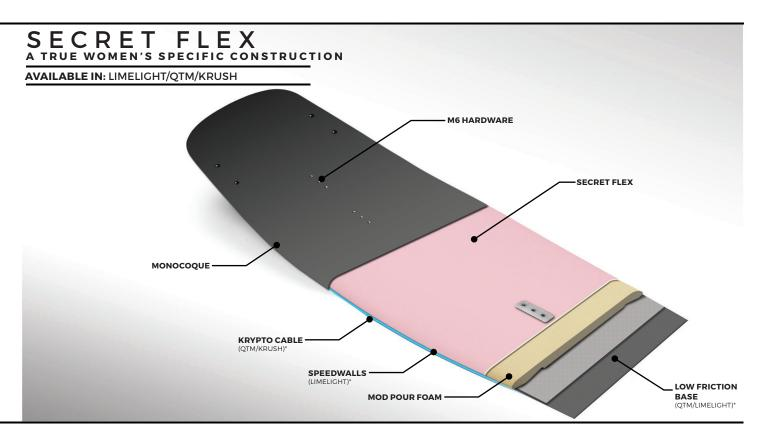


# THE WOMEN'S COLLECTIVE DESIGNED, TESTED, AND CREATED BY THE TOP WOMEN ON THE WATER











#### JULIA RICK

A rider that has absolutely taken women's park riding by storm - Julia Rick is frequently seen on top of the podium and on our Facebook inventing a new trick. For 2017 she received her first signature cable specific board. Based off of the same shape as our new Kinetik Project Flexbox 2 - but in a much lighter/livelier construction. An innovation that allows a rider greater flex thru the center of the board to exaggerate a press and create a bigger sweet spot. The most advanced women's park board ever developed.


## 


- Speedwalls
  G&R Technology
  Air Core 2.0
  Secret Flex

- Increased Rocker Sintered Base Ridden By Julia Rick

SIZE (CM)	AREA (Sq Inches)	HEIGHT (Inches)	ROCKER	STANCE (6 in Board/Plate)	CENTER (Inches)	WEIGHT RANGE
138	814	2.7	CONTINUOUS	23-27	16.9	Up to 175 lbs.










#### LIMELIGHT

What would happen if we took our 2 hottest features and threw them in a blender? The writer would happen it we took our z. nottest reatures and triew them in a blender? The combination of camber and the speed of our One board created the Limelight b Dallas Friday. Our most advanced boat riding board to date. Now a rider drives off the wake using both legs, with a more powerful but centered snap. Because of the growing trend towards faster boards, the revolutionary Limelight was designed to ride higher on the water than any girl's board we have ever tested so that you don't have to create an unneeded exaggerated angle to get the lift.

- KEYFEATURES:
  -Speed Walls
  -G&R Technology
  -Camber
  -Secret Flex
  -4 Alloy 1.0" Ramp Fins & Fiberglass .8" Free Agent Fins
  -Dallas Friday Pro Model

SIZE (CM)	AREA (Sq Inches)	HEIGHT (Inches)	CAMBER	STANCE (6 in Board/Plate)	CENTER (Inches)	WEIGHT RANGE
132	759	2.3	CAMBER	19.5-23.5	16.8	Up to 160 lbs.
136	797	2.4	CAMBER	20.5-24.5	17	Up to 175 lbs.





#### QUARTER 'TIL MIDNIGHT

This brand spanking new, hot off the press, versatile Quarter 'Til Midnight can be ridden with no stereotypes. Finally a women's board that adapts to the rider instead of having the rider change to the board's traits. Touch the sky or ride the rail with our best-selling wake/park crossover women's board. Want a smooth, fast glide on the water and a predictable snap off the wake? The always consistent takeoff of the Quarter 'Til Midnight, with a longer flight in the air and added pressure points on rails, has made it popular with first time shredders, our pro team, and everyone in between. It's time to see how far wakeboards have evolved whether you are riding boat or cable.

## KEY FEATURES: ·Universal Rocker

-Genet Flex
-G&R Technology
-4 Fiberglass 1.0" Ramp Fins & .8" Fiberglass Free Agent Fins

SIZE (CM)	AREA (Sq Inches)	HEIGHT is) (Inches)	ROCKER	STANCE (6 in Board/Plate)	CENTER (Inches)	WEIGHT RANGE
129	774	2.4	CONT./3-STG.	18.5-24.5	16.4	Up to 175 lbs.
134	803	2.5	CONT./3-STG.	19.5-25.5	17.2	Up to 185 lbs.





#### KRUSH

Wakeboarding is the only board sport where your shoulders and hips are not always parallel with each other. This innovative Krush recognizes that your body is crossed up riding toeside, and more inline riding heelside, and every design aspect of this board takes this into consideration for the proper building block of wakeboarding. The Krush has a thinner profile for reduced swing weight in the air, and more contact/feel with the water, along with a new rockerline that naturally puts you underneath the board in a more centered position. A lighter glass layup of our best selling Vault series.

# KEYFEATURES: 3-Stage Rocker -Thinner, Sharper Toeside Rail -Fuller, Vertical Heelside Rail -2 Fiberglass 1.7" Hook Fins

SIZE (CM)	AREA (Sq Inches)	HEIGHT (Inches)	ROCKER	STANCE (6 in Board/Plate)	CENTER (Inches)	WEIGHT RANGE
128	745	2.3	3-STAGE	18-24	16.4	Up to 160 lbs.
134	781	2.4	3-STAGE	19.5-25.5	16.5	175 lbs, and Up





#### LIMELIGHT

The most advanced female boot out there developed on our state of the art Brainframe hardware. Made from a women's specific last, this boot is built to stand up to the most demanding rider, while offering the comfort and fit to ride longer. Every aspect of the materials, sizing, and the placement of this boot is based around the first lady of the waterway. Step into the Limelity with the most advanced female boot out there. You won't realize how far technology has come in footwear until you have tried it on.

## KEY FEATURES: Brainframe Technology

- Stage 3 Liner
   Built in J-Bars
   New Quick Snap Lace Handles
   Dallas Friday Pro Model

#### SIZING

5121110							
US	W6-W7	W8	W9	W10			
			6.5	7.5			
	36.5-37.5		40	41.5			
JAP	23-26.5	24	25	26			





#### HALO

These one-of-a-kind kicks are styled to look as good as your hair on it's best behavior, but with enough swagger to let people know who you really are. We used a woman's cut, look, and flex that proves not all of our high-end boots have to keep your toes warm. Our premier open toe design - molded with our high-memory, Stage 3 liners for all day comfort and support that is unrivaled in women's wake footwear.

#### KEY FEATURES:

- · Original Baseless ·3D Molded Tongue
- · Stage 3 Liner · Built In J-Bars
- New Quick Snap Lace Handles
   New Lace Lock



#### SIZING

US	W6-W8.5	W8-W10.5
		5.5 - 8
	36.5-39.5	38.5 - 42
JΔP	22-245	24-27



#### LUXE

Affordable Luxury never felt so right. Why do you think we called it the Luxe's Built with our ultra-light, ultra-cush, Stage I foam the Luxe is a top-of-the-line universal boot with a price that is easy on the pocket book. Support you would expect from a high-end boot, and ease of entry that will have you finishing that last minute text while you slip into these cloud machines - free from any hot spots.


#### KEY FEATURES:

- · Original Baseless · Stage 1 Liner · Built In J-Bars · New Lace Lock



#### SIZING

-		_	
		W8-W10.5	
UK	3.5-6	5.5 - 8	
	36.5-39.5		
JAP	22-24.5	24-27	





### KOAL FISH

This 4' 10" Koal is the premier fast gliding, surf constructed women's edition for us freshies. We went into the "blue room" and shaped a women's spin-off from our most classic high-end surfer for the ultimate female performer. Our many moons of designing wake surfboards has resulted in a refined version of our versatile Koal Fish. This speedy shape rides higher on the water with a full profile and a thicker, more buoyant surf constructed core. Inspired by our favorite fish profiled board, named after our favorite black sand beach, and has only one function – do anything you want. Made with the added response of Technora - a material that helps create a more reactive overall women's surfboard.

- KEYFEATURES:

  · Machined EVA concave pads with arch support and extra tall tail kick
  · Ronix exclusive Fin-S system
- Fiberglass cupped asymmetrical fins
   Handmade by Robots
- · Vacuum bagged with epoxy resin

#### BOARD SPECS

SIZE	AREA (Sq Inches)	HEIGHT (Inches)	ROCKER (Angle/Arc)	CENTER (Inches)	WEIGHT RANGE
4'10"	810	3.6nose-0.2tail	26.5/Late	20.6	Any Size

















#### LIMELIGHT CAPELLA 2.0

#### CGA LIFE VEST

The first lady's garment of choice got an overhaul. Our latest creation is designed solely around a women's physique. This new vest for 2017 is designed for the true ruler of the waterway.

#### KEY FEATURES:

- · Custom Tailored Fitted CGA Vest
- · Fills More Voids Than Ever Before · Water Resistant Liner
- · Glide Skin · Two Way Stretch Neoprene
- Fits Longer Torso
   2 Buckles / 1 Zip Closure
- Coast Guard Approved · Available In S - XL

#### CAPELLA 2.0 SIZING

Small -- 35-37"(89-94cm) – 37-39"(94-100cm) Medium -40-42"(101-106cm) Large - 43-45"(109-114cm)

# PROM QUEEN CAPELLA 2.0 CGA TEEN LIFE VEST

Every girl can be the center of aquatic attention rocking our brand spanking new flotation dress designed for a teen.

#### KEY FEATURES:

- · Custom Tailored Fitted CGA Vest
- · Fills More Voids Than Ever Before
- Water Resistant Liner
- Two Way Stretch Neoprene
- · 2 Buckles / 1 Zip Closure
- · Coast Guard Approved
- · Teen 90-120Lbs

### QUARTER 'TIL MIDNIGHT CAPELLA

CGA LIFE VEST

A female cylindrical innovation of perplexing propor-

#### KEY FEATURES:

- Cylindrical Construction
   The Original Rounded Vest
- · X-Technology · Fits Standard Torso
- Glide Skin
   Two Way Stretch Neoprene
- · 2 Buckles / 1 Zip Closure · Coast Guard Approved
- · Available In S XL

#### CAPELLA SIZING

Small--31"34"(79cm-86cm) -34"37"(86cm-94cm) Large--37"40"(94cm-102cm) X-Large -40"43"(102cm-109cm)

#### DAYDREAM

CGA LIFE VEST

Heavy sigh.... It is flat, not round. But hold on!!!! It is our most affordable value vest, and most importantly she is a cutie pie.

#### KEY FEATURES:

- · Glide Skin
- Two Way Stretch Neoprene
   Fits Standard Torso
- · 2 Buckles / 1 Zip Closure
- · Coast Guard Approved
- · Available In S XL

#### DAYDREAM SIZING

34-36"(86-91cm) Small -36-39"(91-99cm) Medium 40-43"(101-109cm) Large -44-47"(111-119cm) X-Large

#### CORAL

IMPACT JACKET


For tenacious swimming females that are ok with sacrificing buoyancy with reduced weight and greater mobility.

#### KEY FEATURES:

- · Synthetic PU Foil
- · Perforated Ariaprene
- Four Way Stretch Neoprene
- · Thermal Inside Liner
- · 1 Zip Closure
- · Non Coast Guard Approved
- · Available In XS L

#### **CORAL SIZING**

26-28"(66-71cm) X-Small -29-32"(74-81cm) Small 33-35"(84-89cm) Large 36-38"(91-97cm)





# WOMEN'S COMBO

# KEY FEATURES: - Hide Embroidered Crip - Dyneema Barlock (Anti-Roll) - 2.5mm Thick Foam - 1" Handle Diameter - 12-Strand Dyneema Rope - 7" Pencil Floats For Floatation - Solin 70ft Mainline With 4-Section



## DAWN PADDED BOARD BAG

You wouldn't want your new Limelight Collection to get dinged up would you? Smaller dimensions - scaled to fit any board/boot setup in our women's line.

- KEY FEATURES:

  Durable half padded shell
  Shoulder strap
  2 external pockets
  Fits any size women's Ronix wakeboard




### ON THE LAKE

· Available in S - XL

#### TROPICAL ZIP UP HOODIE

· Available in S - XL









### EL VON VIDEL SCHNOOK

Willkommen para el futuro van de kabel planken. Translation: Welcome to the future of cable boards (we think). With the help of Team Stuckey (remember that name), who are leading the cable charge of progressive riding at a park; we created the ultimate high-end grom electric hot lap special. Designed with a fast, fatter rocker, steeper sidewalls, the energetic qualities of paulownia wood, and wrapped in our grom glass so the next generation can get their press on at a park.

KEY FEATURES:
-Concave Bottom Tips
-Grom Class
-G&R Technology
-Wide Tip/Tail
-Sintered Base

#### BOARD FEATURES

DOARDIL			1 O K L J.			
SIZE (CM)	AREA (Sq Inches)	HEIGHT (Inches)	ROCKER	STANCE (6 in Board/Plate)	CENTER (Inches)	WEIGHT RANGE
126.2	707	1.8	CONTINUOUS	19-23	16.2	Up to 120 lbs.





#### VAULT 128

Not a grom anymore, but don't want to be associated to the mundane look of Dad's board? We proudly present the stepping stone of adulthood - the 128 Vault. Built with all of the same features as our other Vault boards just with a lighter glass layup. The Vault has a thin profile for reduced swing weight in the air, and more contact/feel with the water, along with a new rockerline that naturally puts you underneath the board in a more centered position. Wakeboarding is the only board sport where your shoulders and hips are not always parallel with each other. This innovative Vault recognizes that your body is crossed up riding toeside, and more inline riding heelside, and every design aspect of this board takes this into consideration for the proper building block of wakeboarding.

### KEY FEATURES: -3-Stage Rocker -Thinner, Sharper Toeside Rail

·Fuller, Vertical Heelside Rail ·2 Fiberglass 1.7" Hook Fins

#### **BOARD FEATURES**:

SIZE (CM)	AREA (Sq Inches)	HEIGHT (Inches)	ROCKER	STANCE (6 in Board/Plate)	CENTER (Inches)	WEIGHT RANGE
128	745	2.4	3-STAGE	18-24	16.5	Up to 160 lbs.







#### VISION BOARD

Designed and created for the modern prospect. This Vision board is designed solely for the needs of the next generation of rippers. Our grom glass offers a lighter layup for more feel with the water, and less swing weight in the air. A symmetrical shape with asymmetrical features recognizing that your shoulders and hips are not parallel on your toe side edge. We added a sharper rail and a longer fin for more stability.

Oh yeah - it glows in the dark, too.

### 

- · Grom Glass
- · 3-Stage Rocker · 2 Fiberglass 1.75" Hook Fins
- · 15 Set Sticker Pack Included With Board



SIZE (CM)	AREA (Sq Inches)	HEIGHT (Inches)	ROCKER	STANCE (6 in Board/Plate)		WEIGHT RANGE
120	674	2.4	3-STAGE	14-20	15.8	Up to 95 lbs.



#### VISION BOOTS

Our engineers spent a couple of seasons working with a group of shredders to design a true kids boot from our baseless plate up - not just a scaled version of our adult line. The result was the first of its kind. The future of wakeboarding will appreciate this fully loaded, easy entry, comfortable boot construction.

# KEY FEATURES: · Kids Specific Chassis · Stage 1 Liner · Built In J-Bars

- · New Lace Lock



#### SIZING

SIZINU							
US	K2-K6	5-8.5					
UK	1.5 - 5.5	4-7.5					
EUR	33-38	37-41.5					
.IAP	21.5-24.5	23-26.5					



#### AUGUST BOARD

It is easy to take a wakeboard and scale it down in size and say it is a "kid's board". But that is not what the next generation was looking for. Every aspect of the Vision and August was designed with riders 95 lbs. and under in mind. From our unique grom glass, to a wide tip/tail for easy deep water starts and overall stability – we threw it all on into this high-end wake performer.

## 

- -3-Stage Rocker -2 Fiberglass 1.75" Hook Fins -15 Set Sticker Pack Included With Board



SIZE (CM)	AREA (Sq Inches)	HEIGHT (Inches)	ROCKER (Angle/Arc)	STANCE (6 in Board/Plate)	CENTER (Inches)	WEIGHT RANGE
120	674	2.4	3-STAGE	14-20	15.8	Up to 95 lbs.



#### AUGUST BOOTS

Our engineers spent a couple of seasons working with a group of shredders to design a true kids boot from our baseless plate up - not just a scaled version of our adult line. The result was the first of its kind. The future of wakeboarding will appreciate this fully loaded, easy entry, comfortable boot construction.


#### KEY FEATURES:

- · Kids Specific Chassis
- · Stage 1 Liner · Built In J-Bars
- · New Lace Lock



#### SIZING

SIZINO				
US	K2-K6			
UK	1.5 - 5.5			
EUR	33-38			
IAD	21.5 24.5			





### SUPER SONIC SPACE ODYESSY SERIES

Who said Mom and Dad get to have all of the ropeless fun? A line of surfers giving kids a reason to unite behind the boat. 2 shapes made with the same technology as our most popular boards, The Powertail and The Fish, packed down to a 3'9" size. Designed and approved by the Wifi generation of surfers.

#### FISH

Not sure if your grom need something loose and skatey, extra reactive, or Sunday cruise mellow, and just want an overall fun shape? A fish profiled "fun" board with a deep swallow tail that can easily break free on the top of the lip, yet has the bottom turn drive to get you there quickly.

#### KEY FEATURES:

- · Machined EVA concave top deck
- Grom Design 2 1.5" & 1 2.3 Hook Fins
- · Handmade By Robots
- Vacuum Bagged With Epoxy Resin
   15 Set Sticker Pack Included With Board



SIZE	AREA (Sq Inches)	HEIGHT (Inches)	ROCKER (Angle/Arc)	CENTER (Inches)	WEIGHT RANGE
3'9"	609	2.9nose-0.2tail	26.5/Late	17.3	Any Size



#### POWERTAIL


Combining the stable aspects of a Longboard, the bottom turn drive of a Thruster, and the ability to air out like no other kid's board out there. There has never been a board with this much surface area in the tail for bigger airs off the top deck, and can easily be ridden behind smaller size boat wakes.

#### KEY FEATURES:

- · Machined EVA concave top deck
- · Grom Design · 2 1.5° & 1 2.3 Hook Fins
- Handmade By Robots
   Vacuum Bagged With Epoxy Resin · 15 Set Sticker Pack Included With Board



SIZE	AREA (Sq Inches)	HEIGHT (Inches)	ROCKER (Angle/Arc)	CENTER (Inches)	WEIGHT RANGE
3'9"	632	2.9nose-0.2tail	26,5/Late	17,3	Any Size





### VISION BOY'S/ AUGUST GIRL'S

#### KEY FEATURES:

- ·Fleece Collar · Water Resistant Liner
- Two Way Stretch Neoprene 2 Buckles / 1 Zip Closure
- · Coast Guard Approved · Youth 50 90 lbs



### VISION BOY'S/ AUGUST GIRL'S

#### KEY FEATURES:

- Fleece Collar
   Water Resistant Liner
- · Two Way Stretch Neoprene · 2 Buckles / 1 Zip Closure
- · Coast Guard Approved · Child 30 50 lbs



### VISION BOY'S/ AUGUST GIRL'S

#### KEY FEATURES:

- · Fleece Collar
- · Water Resistant Liner
- · Two Way Stretch Neoprene
- · 2 Buckles / 1 Zip Closure · Coast Guard Approved · Infant Up to 30 lbs




### KID'S HANDLE COMBO A kid's combo setup created for small hands, big dreams and

a line with some give.

#### KEY FEATURES:

- · 14" Length · Narrow .94" Diameter Hide Handle
- · 55ft PE Mainline W/4-Sections · Pencil Floats For Flotation
- · Assorted Colors





### THE 2017 COLLECTIVE

In December of 2005, Ronix Wakeboards was founded with some of the biggest pioneers and riders, all as owners with a simple question - who does it best? It's why we left, why we started, with a motivation knowing that all of our innovation and these handcrafted new shapes will be dated next season. We have a R&D crew with over 100 years of watersports manufacturing experience responsible for making the first compression molded wakeboard, wakeskate, wakesurf, flexboard, boot and now Fun Board. Some of the products we make up at our lab - Radar Lake. Other products are made in various regions of the USA, New Zealand, Netherlands, Germany, Austria, Switzerland, Asia, Canada and Italy. All together we make products in 27 unique factories in 10 countries. A more expensive and timely way of doing business for sure, but when you lace into our new Kinetik boots, riding our Flexbox innovation taking some hot laps at your local park, we think you will know why we cover the globe.

Thanks for making Ronix the fastest growing pro shop driven company.



PHOTOGRAPHY: Action/Lifestyle: Bear (bryansoderlind.com) Studio: Tony Teske (tonyteskephotography.com) Square One Distribution 1.888.RONIXCO 1.425.369.6850 ronixwake.com

We reserve the right to change without notice - but you're clairvoyant, you'll figure it out. Sizing is just a recommendation, we encourage you to try out our products first